## **Introduction**

The Estates IT RSDF (Estates IT Rightmove Style Data Feed) Module, which is automated, provides a mass synchronization of the Estates IT property data (i.e. the master copy) and the data that is online via a 3<sup>rd</sup> Party website.



The module detailed below is a specific feed specification for the transport of property data from Estates IT to a RM Compatible portal.

## Index

troduction	:
dex	:
eferences - 3 <sup>rd</sup> Party ID - <branch id=""> - <propcode></propcode></branch>	2
pload Data File Naming	2
tandard and Extended Formats	
	•••••
le Delivery	
TP Server and Upload	
hoto File Name	3
ther Media and Links	4
chedule Tasks and Uploading	4
upport & Client setup to feeds@estatesit.com	4
le Layout – BLM Structure – Standard (Fully RM Compatible)	
le Layout – BLM Structure – Extended/Enhanced (Additional fields)	1:
ata Notes	13
ptional Extended Fields	
states IT Example Property – PCHomes Software	30
ata Section Summary	36
lient Data	38
roperty Statuses	39
PC & HIP Notes	39



# References - 3rd Party ID - <BRANCH ID> - <PROPCODE>

A 3<sup>rd</sup> Party ID is assigned to this feed to be unique, this is known in this document as <BRANCH ID>.

<BRANCH ID> must be an alpha and/or numeric value and can be supplied by the 3<sup>rd</sup> Party website (or by Estates IT if required).

Each property within Estates IT has a unique code. This is referred to in the document as <PROPCODE> or PROPERTY.PROPCODE

Also Estates IT tag all output files with an ID as reference to the provider, this is known as <PROVIDER ID> and is by default EIT unless agreed otherwise.

Estates IT assign each branch two unique codes:

- 1. Branch Code <BRANCHCODE> up to 20 characters alphanumeric
- 2. Branch Leader <BRANCHLEADER> up to 6 characters alphanumeric

## **Upload Data File Naming**

Estates IT produce one BLM file per agent/branch. The naming convention used for both the BLM and ZIP file is:

<PROVIDER ID> <BRANCH ID> <YYYY><MM><DD><hh><mm>.BLM

<PROVIDER ID> – Is by default "EIT" and is Estates IT identification (Only used on the ZIP file)

<BRANCH ID> – Is provided by the 3<sup>rd</sup> party website and is used in the feed file itself

<YYYY> - Year Number - must include all digits

<MM> - Month Number - must include all digits e.g. January is 01

<DD> - Day Number - must include all digits e.g. Date 1 is 01

<hh> – Hour Number – must include all digits e.g. 1am is 01

<mm> - Minute Number - must include all digits e.g. 1 minute is 01

Sample ZIP and BLM file name:

EIT47425\_201309011401.ZIP 47425 201309011401.BLM

Where 47425 is the <BRANCH ID>, EIT is the <PROVIDER ID> and the file was generated on the 1st September 2013 at 2.01pm.

### **Standard and Extended Formats**

There are two formats available from Estates IT Standard and Extended.

The structure of these formats is detailed in this document.

The Standard format complies to the standard Rightmove V3 format as per their specification of 2008 in accordance of what data can be supplied by Estates IT The Extended format contains all of the Standard format fields but has a number of Estates IT related data fields added to the feed data columns.

One format is normally chosen by the 3<sup>rd</sup> Party website and this format is used to upload all client data. *The default is format Standard*.

The extended format will allow a 3<sup>rd</sup> Party website to include data that may not be supported easily in the current Rightmove specification.

Customisations to these formats can be applied by Estates IT upon evaluation, agreement and developments to the requirements. Charges may be applicable.



## **File Delivery**

Each upload will consist of one main file for FTP delivery, the .ZIP file. The .ZIP file contains:

- 1. A BLM file which is the full set of property records to be advertised
- 2. A set of photos files in JPG format to upload

Estates IT will be able to produce a .BLM file with the specified structure and FTP the resulting file to a specified FTP location.

At the same time Estates IT will also work out which photos need to be uploaded and upload them in the single ZIP file.

The photos "cache" as it is known can be cleared at any time by contacting feeds support, this can enable a full re-upload of the photos.

Images are sent for all the following circumstances:

- Property uploaded for the first time
- Image updated
- Property resent having been previously deleted

### **FTP Server and Upload**

The current specified FTP location being used for Estates IT is to be supplied by the 3<sup>rd</sup> Party.

A single FTP location is preferred but Estates IT can upload to individual client/agent folders if required for live feeds.

For testing Estates IT will need supplied a specific FTP server for the test & live feeds.

The information required would be: FTP Server, FTP User, FTP Password and FTP Folder.

Estates IT upload from one IP address with high bandwidth capacity (1Gbps) using FTP Passive mode by default.

## **Photo File Name**

Photos follow this naming convention:

<BRANCH ID>\_<PROPCODE>\_<Media Type>\_<Media Index Number>.<file extension>

<Media Index Number> - Index number starting with 00 to sequence the media/photo for a property.

<Media Type> - Recognized media types

- IMG Property Image / Photo Usually JPG Format/Extension Only
- FLP Floor Plan Usually JPG Format/Extension Only
- DOC Documents / Brochure PDF Format/Extension Only

Sample Media File Name:

47425\_MY\_000000\_IMG\_00.jpg

where 47425 is the <BRANCH ID>, MY\_000000 is the <PROPCODE>, IMG is the <Media Type>, and 00 is the Media Index Number and jpg is the file type.

(In this instance 00 indicates it is the first property image/photo of a property for branch 47425 with a reference of MY\_000000)



Last Updated: August 13, 2019 Version: 7.0

## **Other Media and Links**

In this feed only Photos and Floor plans are uploaded i.e. JPG files. PDF documents are currently not uploaded but a link through to them is provided if they have been uploaded to an Estates IT server. This specification supports sending of the 4 EPC values. It does not provide an EPC graphic. It does provide a link through to estateagents live.net for the optional display of an EPC graphic via a web page. Various links can be sent via a URL if supplied, this includes HIP/EPC, Virtual Tour, Map, Floor Plan PDF, Particulars PDF and Custom PDF.

The 3<sup>rd</sup> party website can either reference or download from these URLS as required.

### Photos Held Online Uploaded via Estates IT Directly

Estates IT holds photos online via its direct uploading process.

This means that all main Estates IT web photos always exist online. However, their naming convention is different from that of the upload file itself.

https://www.estateagentslive.net/pchomesdata/<BRANCHCODE>/photos/<PROPCODE>\_<PHOTONO>.JPG e.g. https://www.estateagentslive.net/pchomesdata/MYPROPERTY/photos/MY\_000000\_1.JPG or https://www.estateagentslive.net/pchomesdata/MYPROPERTY/photos/my-p-o-000000-blabblab.JPG

Where: MYPROPERTY is the <BRANCHCODE>, MY\_000000 is the property code <PROPCODE> and 1 is the photo number < PHOTONO > according to how they are defined in the software

### PDF Particulars Held Online Uploaded via Estates IT Directly

As per the photos the PDF particulars that may be held for a property are also held online. These are not directly uploaded in the upload process.

Format: https://www.estateagentslive.net/pchomesdata/<BRANCHCODE>/photos/PropertyParticulars\_<PROPCODE>.PDF Example URL: https://www.estateagentslive.net/pchomesdata/MYPROPERTY/photos/PropertyParticulars\_MY\_000000.pdf Example File Name: PropertyParticulars\_MY\_000000.pdf Where: MYPROPERTY is the <BRANCHCODE> and MY\_000000 is the property code <PROPCODE>

### **Schedule Tasks and Uploading**

The times and frequency of upload are determined between Estates IT and the 3<sup>rd</sup> Party website on agreement of going live.

When an upload is run all clients are included. Individual task running can be done via support requests to feeds@estatesit.com

Estates IT are able to run many options of uploading flexibility hourly, daily, weekly, monthly, multiple times etc.

It is currently recommended that Estates IT upload to sites at a minimum of once a day between 7pm and 12am. This will be the default on setup of a 3<sup>rd</sup> Party site.

If the portal can support it and require it, Estates IT can offer additional uploads at other time periods e.g. 11am.

Estates IT clients are instructed that the cut-off point from the agent to Estates IT to provide data of an evening upload is 7pm.

## Support & Client setup to feeds@estatesit.com

All client setup requests and initial support issues should be sent to <u>feeds@estatesit.com</u>. Do not email staff members directly in the initial communication. Once a request is received the client/agent/branch will be contacted to let them know what charges they may incur and to get confirmation to proceed.



## File Layout – BLM Structure – Standard (Fully RM Compatible)

This layout is fully compatible with Rightmove style format. This is the default output from Estates IT to a supporting portal. The custom specification displays all recursive fields that are create in the output as these are fixed by this specification.

No.	Field Name	Туре	Length	Description	PCHomes Fields and Estates IT Notes	
1	AGENT_REF	Char	20	It is combination of Branch ID and Property Reference. The "Branch Leader" part of the property code identifies the originating branch uniquely.	<branch id="">+ PROPERTY.PROPCODE ( <propcode> )</propcode></branch>	
2	ADDRESS_1	Char	60	Address Flat Number, House Number, House or Building Name.  NOT to be displayed on the live site.	PROPERTY.ADDRESS2 + PROPERTY.ADDRESS0 + PROPERTY.ADDRESS1	
3	ADDRESS_2	Char	60	Street Name	PROPERTY.ADDRESS3	
4	ADDRESS_3	Char	60	Area	PROPERTY.ADDRESS4	
5	ADDRESS_4	Char	60	County	PROPERTY.ADDRESS6	
6	TOWN	Char	60	Town/City Name	PROPERTY.ADDRESS5	
7	POSTCODE1	Char	10	First part of the Postcode. E.g. EC1	PROPERTY.POSTCODE (1st Half)	
8	POSTCODE2	Char	10	Second Part of Postcode. E.g. 1FG	PROPERTY.POSTCODE (2 <sup>nd</sup> Half)	
9	FEATURE1	Char	60	Bullet Point 1	PROPERTY.BULLET1	
10	FEATURE2	Char	60	Bullet Point 2	PROPERTY.BULLET2	
11	FEATURE3	Char	60	Bullet Point 3	PROPERTY.BULLET3	
12	FEATURE4	Char	60	Bullet Point 4	PROPERTY.BULLET4	
13	FEATURE5	Char	60	Bullet Point 5	PROPERTY.BULLET5	
14	FEATURE6	Char	60	Bullet Point 6	PROPERTY.BULLET6	
15	FEATURE7	Char	60	Bullet Point 7	PROPERTY.BULLET7	
16	FEATURE8	Char	60	Bullet Point 8	PROPERTY.BULLET8	
17	FEATURE9	Char	60	Bullet Point 9	PROPERTY.BULLET9	
18	FEATURE10	Char	60	Bullet Point 10	PROPERTY.BULLET10	
19	SUMMARY	Char	1k	Description – Brief The size of this field will be as per user entry.	PROPERTY.PROPTEXT See notes on property descriptions	
20	DESCRIPTION	Char	32k	Description - Full Website page 2 The size of this field will be as per user entry.	PROPERTY.PROPTEXT4 See notes on property descriptions	
21	BRANCH_ID	Char	20	A valid Branch ID	<branch id=""> - Assigned by 3<sup>rd</sup> Party or Estates IT</branch>	
22	STATUS_ID	Num	1,0	0 – Available	PROPERTY.PROPSTAT	



No.	Field Name	Туре	Length	Description	PCHomes Fields and Estates IT Notes
				1 – SSTC 2 – SSTCM (Scotland only) 3 – Under Offer 4 – Reserved 5 – Let Agreed In some output options i.e. Extended 6 – Sold (Exchange/Completed) or Let 7 – Let	Estates IT data remapped to values shown  The data can support exporting of Sold and Let statuses which are not normally included in this output.
23	BEDROOMS	Num	2,0	Number of Bedrooms	PROPERTY.PROPBEDR
24	BATHROOMS	Num	2,0	Number of Bathrooms	PROPERTY.PROPBATH Not just used for Student Lettings
25	LIVING_ROOMS	Num	2,0	Number of Receptions (Living Rooms)	PROPERTY.PROPRECP  Not just used for Student Lettings
26	PRICE	Num	20,2	Advertised Price or Rent Value	PROPERTY.PRICEASK
27	PRICE_QUALIFIER	Num		0 - Default 1 - POA 2 - Guide Price 3 - Fixed Price 4 - Offers in Excess of 5 - OIRO 6 - Sale by Tender 7 - From 9 - Shared Ownership 10 - Offers Over 11 - Part Buy Part Rent 12 - Shared Equity	PROPERTY.PRICEASKP Estates IT data remapped to values shown  The PCHomes database support mores types but any types not in this list will be ignored.
28	PROP_SUB_ID	Num	3,0	One of the valid property types. Ref. Property Type table	PROPERTY.PROPTYPE Estates IT data remapped to values shown
29	CREATE_DATE	Date		YYYY-MM-DD HH:MI:SS	PROPERTY.SDTIME
30	UPDATE_DATE	Date		YYYY-MM-DD HH:MI:SS	PROPERTY.SDTIMELC
31	DISPLAY_ADDRESS	Char	120	Address of the property that should be displayed on the Live site	PROPERTY.ADDRESS3 + PROPERTY.ADDRESS4 + PROPERTY.ADDRESS5 + PROPERTY.POSTCODE



No.	Field Name	Туре	Length	Description	PCHomes Fields and Estates IT Notes
32	PUBLISHED_FLAG	Num	1,0	0 - Hidden/invisible 1 – Visible	By Default If property is Sold/Exchanged/Completed/Let this is set to "0" If property is not ticked as active or advertise but included in feed this is set to "0" Otherwise this is set to "1"  If required the feed can be setup to always automatically set this value to "1" or to "0". That will need to be specified as part of the feed setup.
33	LET_DATE_AVAILABLE	Date		Date when letting property will be available for rent - YYYY-MM-DD HH:MI:SS	PROPERTY.TENADATE
34	LET_BOND	Num	20,2	'Deposit' – (Example: £500)	PROPERTY.DEPOSITS
35	ADMINISTRATION_FEE	Char	4k	Tenant Fees. Free format text, potentially with basic HTML code.  Depending on setup of PCHomes system this will be by property basis from: PROPERTY.PKEYWORDS or PROPERTY.PROPTEXT7 or PROPERTY.PROPTEXT8  Or  Branch Screen Tenant Fees global text, each entry of for each rental property	
36	LET_TYPE_ID	Num	1,0	0 – Not Specified 1 – Long Term 2 – Short Term 3 – Student 4 – Commercial	PROPERTY.PROPTENU & PROPERTY.MARKET Estates IT data remapped to values shown
37	LET_FURN_ID	Char	1	<ul> <li>0 - Furnished</li> <li>1 - Part Furnished</li> <li>2 - Unfurnished</li> <li>3 - Not Specified</li> <li>4 - Furnished/Un Furnished</li> </ul>	PROPERTY.MATCHFLAG (Positions 35-38) Estates IT data remapped to values shown



No.	Field Name	Туре	Length	Description	PCHomes Fields and Estates IT Notes	
38	LET_RENT_FREQUENCY	Num	1,0	0 - Weekly 1 - Monthly 2 - Quarterly 3 - Annual 5 - Per person per week	PROPERTY.PRICETYPE Estates IT data remapped to values shown Option 5 is currently not supported in PCHomes.	
39	LET_CONTRACT_IN_MONTH	Num	2,0		PROPERTY. LEASETERM	
40	LET_WASHING_MACHINE_FLAG	Char	1	Y, N or empty	PROPERTY.MATCHFLAG (Position 46)	
41	LET_DISHWASHER_FLAG	Char	1	Y, N or empty	PROPERTY.MATCHFLAG (Position 48)	
42	LET_BURGULAR_ALARM_FLAG	Char	1	Y, N or empty	PROPERTY.MATCHFLAG (Position 31)	
43	LET_BILL_INC_WATER	Char	1	Y, N or empty	PROPERTY.MATCHFLAG (Position 79)	
44	LET_BILL_INC_GASE	Char	1	Y, N or empty	PROPERTY.MATCHFLAG (Position 80)	
45	LET_BILL_INC_ELECTRICITY	Char	1	Y, N or empty	PROPERTY.MATCHFLAG (Position 81)	
46	LET_BILL_INC_TV_LICENCE	Char	1	Y, N or empty	PROPERTY.MATCHFLAG (Position 82)	
47	LET_BILL_INC_TV_SUBSCRIPTION	Char	1	Y, N or empty	PROPERTY.MATCHFLAG (Position 83)	
48	LET_BILL_INC_INTERNET	Char	1	Y, N or empty	PROPERTY.MATCHFLAG (Position 75)	
49	TENURE_TYPE_ID	Num	1,0	<ul> <li>1 – Freehold</li> <li>2 – Leasehold</li> <li>3 – Feudal</li> <li>4 – Commonhold</li> <li>5 – Share of Freehold</li> </ul>	PROPERTY.PROPTENU Estates IT data remapped to values shown	
50	TRANS_TYPE_ID	Num	1,0	1 – Resale 2 – Lettings	PROPERTY.PRICETYPE Estates IT data remapped to values shown	
51	MIN_SIZE_ENTERED	Num			PROPERTY.PROPSQFT	
52	MAX_SIZE_ENTERED	Num			PROPERTY.PROPSQFT2	
53	AREA_SIZE_UNIT_ID	Num		The unit of the size of the area. 1 – sq ft, 2- sq ms, 3 – acres, 4 – hectares	PROPERTY.PROPSQFTU	
54	BUSINESS_FOR_SALE_FLAG	Char	1	<ul><li>0 – Not a business for sale</li><li>1 – Business for sale (Commercial only)</li></ul>	PROPERTY.MATCHFLAG (Position 66)	
55	PRICE_PER_UNIT	Num		The price per unit of the property	No PCHomes field	
56	COMM_CLASS_ORDER_1	Char	100	Specifies the Use Class Order from this: Options are: A1, A2, A3, A4, A5, B1, B2, B8, C1, C2, C2A, C3, D1, D2, sui_generis_1, sui_generis_2 (Commercial only)	No PCHomes field http://www.gvagrimley.co.uk/PreBuilt/PDR/other/GVAGUseClassOrd er.pdf	
57	COMM_CLASS_ORDER_2	Char	100	See COMM_CLASS_ORDER_1	No PCHomes field	



No.	Field Name	Туре	Length	Description	PCHomes Fields and Estates IT Notes	
58	COMM_CLASS_ORDER_3	Char	100	See COMM_CLASS_ORDER_1	No PCHomes field	
59	COMM_CLASS_ORDER_4	Char	100	See COMM_CLASS_ORDER_1	No PCHomes field	
60	COMM_CLASS_ORDER_5	Char	100	See COMM_CLASS_ORDER_1	No PCHomes field	
61	COMM_CLASS_ORDER_6	Char	100	See COMM_CLASS_ORDER_1	No PCHomes field	
62	NEW_HOME_FLAG	Char	1	Y - New Home N or empty - Non new home property	PROPERTY.AGEERA (if this data in PCHomes starts with "New") Estates IT data remapped to values shown	
63	NEW_HOME_STYLE	Char	60	New Homes style name	Always Blank Not available from Estates IT	
64	NEW_HOME_SITE_PROFILE	Char	60	Name of the site profile the property should map to	Always Blank Not available from Estates IT	
65	MEDIA_SITE_PLAN_00	Char	100	Name of the property site plan – new builds only	Always Blank Not available from Estates IT	
66	MEDIA_SITE_PLAN_TEXT_00	Char	20	Caption to go with the site plan of that index number.	Always Blank Not available from Estates IT	
67	MEDIA_IMAGE_00	Char	100	File name of the main property photo	Property web image 1	
68	MEDIA_IMAGE_TEXT_00	Char	20	Caption for image/photo.	Property web image 1 caption	
69	MEDIA_IMAGE_ <n></n>	Char	100	File name of the property photo <n></n>	Property web image <n> from 2 to 58</n>	
70	MEDIA_IMAGE_TEXT_ <n></n>	Char	20	Caption for image/photo <n></n>	Property web image <n> caption from 2 to 58</n>	
71	MEDIA_IMAGE_59	Char	100	File name of the property photo 59	Property web image 59	
72	MEDIA_IMAGE_TEXT_59	Char	20	Caption for image/photo 59	Property web image 59 caption	
73	MEDIA_IMAGE_60	Char	20	Name of the property EPC graphic	EPC Image file (Usually PNG file format)	
74	MEDIA_IMAGE_TEXT_60	Char	20	Caption to go with the EPC graphic	Always "EPC" (if MEDIA_IMAGE_60 supplied)	
75	MEDIA_IMAGE_61	Char	20	Name of the property EPC graphic	Always Blank (Not available from Estates IT)	
76	MEDIA_IMAGE_TEXT_61	Char	20	Caption to go with the EPC graphic	Always "EPC" (if MEDIA_IMAGE_61 supplied)	
77	MEDIA_FLOOR_PLAN_00	Char	100	Name of the property floor plan file 1	Property web floor plan image 1	
78	MEDIA_FLOOR_PLAN_TEXT_00	Char	20	Caption to go with the floor plan 1	Property web floor plan image 1 caption	
79	MEDIA_FLOOR_PLAN_ <n></n>	Char	100	Name of the property floor plan file <n></n>	Property web floor plan image <n> from 2 to 9</n>	
80	MEDIA_FLOOR_PLAN_TEXT_ <n></n>	Char	20	Caption to go with the floor plan <n></n>	Property web floor plan image <n> caption from 2 to 9</n>	
81	MEDIA_FLOOR_PLAN_10	Char	100	Name of the property floor plan file 10	Property web floor plan image 10	
82	MEDIA_FLOOR_PLAN_TEXT_10	Char	20	Caption to go with the floor plan 10	Property web floor plan image 10 caption	
83	MEDIA_DOCUMENT_00	Char	200	URL: Particulars (PDF)	See notes for format	
84	MEDIA_DOCUMENT_TEXT_00	Char	20	Caption to go with the URL	Always "Particulars" (if MEDIA_DOCUMENT_00 supplied)	
85	MEDIA_DOCUMENT_01	Char	200	URL: Floor Plan	PROPERTY.LINKPLAN	



No.	Field Name	Туре	Length	Description	PCHomes Fields and Estates IT Notes	
86	MEDIA_DOCUMENT_TEXT_01	Char	20	Caption to go with the URL	Always "Floor Plan" (if MEDIA_DOCUMENT_01 supplied)	
87	MEDIA_DOCUMENT_02	Char	200	URL: Map	PROPERTY.LINKMAP In the extended specification this <u>may</u> contain google street view coordinates and not a URL link.	
88	MEDIA_DOCUMENT_TEXT_02	Char	20	Caption to go with the URL	Always "Map" (if MEDIA_DOCUMENT_02 supplied)	
89	MEDIA_DOCUMENT_03	Char	200	URL: PDF	PROPERTY.LINKPDF	
90	MEDIA_DOCUMENT_TEXT_03	Char	20	Caption to go with the URL	Always "PDF" (if MEDIA_DOCUMENT_03 supplied)	
91	MEDIA_DOCUMENT_04	Char	200	URL: PDF	Client Money Protection Certificate URL (if supplied)	
92	MEDIA_DOCUMENT_TEXT_04	Char	20	Caption to go with the URL	Always "CMP" (if MEDIA_DOCUMENT_04 supplied)	
93	MEDIA_DOCUMENT_50	Char	200	EPC file URL	PROPERTY.LINKEPC, EPC PDF, EPC Page 1 or Graph URL	
94	MEDIA_DOCUMENT_TEXT_50	Char	20	Caption to go with the URL	Always "HIP" (if MEDIA_DOCUMENT_50 supplied)	
95	MEDIA_DOCUMENT_51	Char	200	Property Card URL	PROPERTY.LINKHIP	
96	MEDIA_DOCUMENT_TEXT_51	Char	20	Caption to go with the URL	Fixed for export	
97	MEDIA_VIRTUAL_TOUR_00	Char	200	Virtual tour file URL	PROPERTY.LINK360	
98	MEDIA_VIRTUAL_TOUR_TEXT_00	Char	20	Caption to go with the URL	Always "Virtual Tour" (if MEDIA_VIRTUAL_TOUR_00 supplied)	

The is the end of the BLM standard file structure



# File Layout - BLM Structure - Extended/Enhanced (Additional fields)

### This structure is only provided on agreement.

The purpose of this file is to illustrate the custom data output of Estates IT Property Data in Rightmove style format.

Custom fields will be highlighted and appear from the end of the standard BLM file structure.

The custom specification displays all recursive fields that are create in the output as these are fixed by this specification.

No.	Field Name	Туре	Length	Description	Estates IT Notes	
1	FEATUREPOW	Char	1	Y, N - Y = Featured Property	PROPERTY.FEATUREPOW	
2	EPC_EER_CURRENT	Num	3,0	<b>Energy Efficiency Rating, Current Value</b>	PROPERTY.EERCURR	
3	EPC_EER_POTENTIAL	Num	3,0	<b>Energy Efficiency Rating, Potential Value</b>	PROPERTY.EERPOT	
4	EPC_EIR_CURRENT	Num	3,0	<b>Environmental Impact Rating, Current Value</b>	PROPERTY.EIRCUR	
5	EPC_EIR_POTENTIAL	Num	3,0	Environmental Impact Rating, Potential Value	PROPERTY.EIRPOT	
6	RECEPTIONS	Num	2,0	Reception Rooms at Property (Default 0)	PROPERTY.PROPRECP	
7	ROOMS	Num	2,0	Rooms at Property (Default 0)	PROPERTY.PROPROOMS	
8	ROOMSS	Num	2,0	Single Bedrooms at Property (Default 0)	PROPERTY.PROPBEDS	
9	ROOMSD	Num	2,0	Double Bedrooms at Property (Default 0)	PROPERTY.PROPBEDD	
10	MATCHFLAGS	Char	188	188 Attribute (Match) Flags	PROPERTY.MATCHFLAG (See notes on flag values and options)	
11	PROPTYPE	Char	30	Property Type	PROPERTY.PROPTYPE	
12	KITCHEN	Char	30	Kitchen	PROPERTY.KITCHEN	
13	AGEERA	Char	30	Age / Era	PROPERTY.AGEERA	
14	GARDENLEN	Char	20	Garden Length	PROPERTY.GARDENLEN	
15	GARAGES	Char	20	Garages	PROPERTY.GARAGES	
16	STATION	Char	30	Station	PROPERTY.STATION	
17	STATIOND	Char	20	Station Distance	PROPERTY.STATIOND	
18	LOCALAUTH	Char	30	Local Authority	PROPERTY.LOCALAUTH	
19	TAXBAND	Char	30	Tax Band	PROPERTY.TAXBAND	
20	GCODEY	Char	25	Map Geo Coordinate Y	PROPERTY.GCODEY	
21	GCODEX	Char	25	Map Geo Coordinate X	PROPERTY.GCODEX	
22	SIZESQ	Num	10,0	Size Square (The units will be specified by AREA_SIZE_UNIT_ID)	PROPERTY.PROPSQFT	
23	PROPFLONO	Num	10,0	Floor Number	PROPERTY. PROPFLONO	
24	PROPFLOOR	Num	10,0	Number of Floors	PROPERTY. PROPFLOOR	
25	CUSTOMFIELD1	Char	30	Custom Data Field for predetermined usage	PROPERTY.CANAL1	



CUSTOMFIELD2   Char   30	No.	Field Name	Туре	Length	Description	Estates IT Notes
CUSTOMFIELD4 Char 30 Custom Data Field for predetermined usage PROPERTY. CANAL4  29 CUSTOMFIELD5 Char 30 Custom Data Field for predetermined usage PROPERTY. CANAL5  30 CUSTOMFIELD6 Char 30 Reserved PROPERTY. CANAL6  31 PROPTEXT Char 64k Description - Summary PROPERTY. PROPTEXT  32 PROPTEXT2 Char 64k Description - Brief Press & Other PROPERTY. PROPTEXT2  33 PROPTEXT3 Char 64k Description - Rooms Website PROPERTY. PROPTEXT3  34 PROPTEXT3 Char 64k Description - Full and/or Website Page 2  35 PROPTEXT5 Char 64k Description - Directions PROPERTY. PROPTEXT4  36 PROPTEXT6 Char 64k Description - Directions PROPERTY. PROPTEXT5  37 PROPTEXT7 Char 64k Description - Double PROPERTY. PROPTEXT6  38 PROPTEXT7 Char 64k Description - Other PROPERTY. PROPTEXT7  39 PROPTEXT8 Char 64k Description - Other PROPERTY. PROPTEXT8  39 PROPTEXT9 Char 64k Description - Other PROPERTY. PROPTEXT8  40 ADDRESS0 Char 64k Description - Rooms Portals PROPERTY. PROPTEXT8  41 ADDRESS1 Char 60 House Number PROPERTY. ADDRESS0  42 ADDRESS3 Char 60 House Number PROPERTY. ADDRESS1  43 ADDRESS3 Char 60 Street PROPERTY. ADDRESS2  44 ADDRESS3 Char 60 Area PROPERTY. ADDRESS3  45 ADDRESS5 Char 60 City PROPERTY. ADDRESS5  46 ADDRESS5 Char 60 City PROPERTY. ADDRESS5  47 MANAGED Char 1 Y, N - Y = Managed Property PROPERTY. ADDRESS5  48 ADDRESS5 Char 60 City PROPERTY. ADDRESS5  49 MANAGED Char 1 Y, N - Y = Investment Property PROPERTY. MANAGED  40 MANAGED Char 1 Y, N - Y = Investment Property PROPERTY. MANAGED  41 MINPERIOD Num 3,0 Minimum Rental Period in Months PROPERTY. MINPERIOD  50 LEASETERM Num 3,0 Rental = Rental Period in Months PROPERTY. LEASESTART  51 LEASESTART Date Sales = Lease term left in Years  52 SERVICE_CHARGE Char 30 Service Charge text PROPERTY. SERVICE & PROPERTY. SE	26	CUSTOMFIELD2	Char	30	Custom Data Field for predetermined usage	PROPERTY.CANAL2
CUSTOMFIELDS Char 30 Custom Data Field for predetermined usage PROPERTY. CANALS CUSTOMFIELDG Char 30 Reserved PROPERTY. CANALG PROPTEXT Char 64k Description - Summary PROPERTY. PROPTEXT PROPTEXT2 Char 64k Description - Brief Press & Other PROPERTY. PROPTEXT2 PROPTEXT3 Char 64k Description - Fore Press & Other PROPERTY. PROPTEXT2 PROPTEXT3 Char 64k Description - Full and/or Website PROPERTY. PROPTEXT3 PROPTEXT4 Char 64k Description - Full and/or Website Page 2 PROPERTY. PROPTEXT4 PROPTEXT5 Char 64k Description - Directions PROPERTY. PROPTEXT5 PROPTEXT6 Char 64k Description - Location PROPERTY. PROPTEXT5 PROPTEXT7 Char 64k Description - Parking PROPERTY. PROPTEXT8 PROPTEXT8 Char 64k Description - Anomal PROPERTY. PROPTEXT8 PROPTEXT9 Char 64k Description - Rooms Portals PROPERTY. PROPTEXT8 PROPTEXT9 Char 64k Description - Rooms Portals PROPERTY. PROPTEXT8 PROPTEXT9 Char 64k Description - Rooms Portals PROPERTY. PROPTEXT8 PROPTEXT9 Char 64k Description - Rooms Portals PROPERTY. PROPTEXT8 PROPTEXT9 Char 64k Description - Rooms Portals PROPERTY. PROPTEXT8 PROPTEXT9 Char 64k Description - Rooms Portals PROPERTY. PROPTEXT8 PROPTEXT9 Char 64k Description - Rooms Portals PROPERTY. PROPTEXT8 PROPTEXT9 Char 64k Description - Rooms Portals PROPERTY. PROPTEXT8 PROPTEXT9 Char 60 Building Name PROPERTY. ADDRESS0  ADDRESS1 Char 60 House Number PROPERTY. ADDRESS2 ADDRESS2 Char 60 Street PROPERTY. ADDRESS3 ADDRESS3 Char 60 City PROPERTY. ADDRESS5 ADDRESS5 Char 60 City PROPERTY. ADDRESS5 ADDRESS5 Char 60 City PROPERTY. ADDRESS5 ADDRESS5 Char 60 City PROPERTY. ADDRESS5  ADDRESS6 Char 60 City PROPERTY. ADDRESS6  WAMAGED Char 1 Y, N - Y = Managed Property PROPERTY. MANAGED  Num 3,0 Minimum Rental Period in Months PROPERTY. MANAGED  Num 3,0 Rental = Rental Period in Months PROPERTY. LEASESTART  Sales = Lease term left in Years Sales = Date the lease started PROPERTY. LEASESTART  SERVICE_CHARGE Char 30 Service charge text PROPERTY. SERVICE & PROPERTY. SERVICE F SERVICE_CHARGE Char 30 Service charge text PROPERTY. SERVICE & PROPERTY. SE	27	CUSTOMFIELD3	Char	30	Custom Data Field for predetermined usage	PROPERTY.CANAL3
CUSTOMFIELD6 Char 30 Reserved PROPERTY.CANAL6 PROPTEXT Char 64k Description – Summary PROPERTY.PROPTEXT PROPTEXT2 Char 64k Description – Brief Press & Other PROPERTY.PROPTEXT3 Char 64k Description – Rooms Website PROPERTY.PROPTEXT3 PROPTEXT3 Char 64k Description – Full and/or Website PROPERTY.PROPTEXT3 PROPTEXT4 Char 64k Description – Directions PROPERTY.PROPTEXT4 PROPTEXT5 Char 64k Description – Directions PROPERTY.PROPTEXT5 PROPTEXT6 Char 64k Description – Parking PROPERTY.PROPTEXT6 PROPTEXT7 Char 64k Description – Darking PROPERTY.PROPTEXT7 PROPTEXT8 Char 64k Description – Other PROPERTY.PROPTEXT7 PROPTEXT9 Char 64k Description – Rooms Portals PROPERTY.PROPTEXT8 ADDRESS0 Char 60 Building Name PROPERTY.ADDRESS0 ADDRESS1 Char 60 House Number PROPERTY.ADDRESS1 ADDRESS2 Char 60 House Number PROPERTY.ADDRESS2 ADDRESS3 Char 60 Street PROPERTY.ADDRESS3 ADDRESS3 Char 60 Area PROPERTY.ADDRESS4 ADDRESS5 Char 60 City PROPERTY.ADDRESS5 ADDRESS5 Char 60 City PROPERTY.ADDRESS5 ADDRESS6 Char 60 County PROPERTY.ADDRESS5 ADDRESS6 Char 60 County PROPERTY.ADDRESS5 ADDRESS6 Char 60 City PROPERTY.ADDRESS5 ADDRESS6 Char 60 County PROPERTY.ADDRESS5 ADDRESS6 Char 60 City PROPERTY.ADDRESS5 ADDRESS6 Char 60 City PROPERTY.ADDRESS6 ADDRESS6 Char 60 City PROPERTY.ADDRESS6 ADDRESS6 Char 60 City PROPERTY.ADDRESS6 ADDRESS6 Char 60 City PROPERTY.AD	28	CUSTOMFIELD4	Char	30	Custom Data Field for predetermined usage	PROPERTY.CANAL4
PROPTEXT Char 64k Description – Summary PROPERTY, PROPTEXT PROPTEXT2 Char 64k Description – Brief Press & Other PROPERTY, PROPTEXT2  33 PROPTEXT3 Char 64k Description – From Website Page 2 PROPERTY, PROPTEXT3  34 PROPTEXT4 Char 64k Description – Full and/or Website Page 2 PROPERTY, PROPTEXT4  35 PROPTEXT5 Char 64k Description – Directions PROPERTY, PROPTEXT5  36 PROPTEXT6 Char 64k Description – Directions PROPERTY, PROPTEXT5  37 PROPTEXT7 Char 64k Description – Parking PROPERTY, PROPTEXT6  38 PROPTEXT8 Char 64k Description – Parking PROPERTY, PROPTEXT8  39 PROPTEXT9 Char 64k Description – Rooms Portals PROPERTY, PROPTEXT8  40 ADDRESS0 Char 60 Building Name PROPERTY, ADDRESS0  41 ADDRESS1 Char 60 House Number PROPERTY, ADDRESS1  42 ADDRESS2 Char 60 Flat/Unit No PROPERTY, ADDRESS2  43 ADDRESS3 Char 60 Street PROPERTY, ADDRESS3  44 ADDRESS4 Char 60 Area PROPERTY, ADDRESS4  45 ADDRESS5 Char 60 City PROPERTY, ADDRESS5  46 ADDRESS5 Char 60 City PROPERTY, ADDRESS5  47 MANAGED Char 1 Y, N - Y = Managed Property PROPERTY, ADDRESS6  48 INVESTMENT Char 1 Y, N - Y = Investment Property PROPERTY, MANAGED  49 MANAGED Char 1 Y, N - Y = Investment Property PROPERTY, MANAGED  48 INVESTMENT Char 1 Y, N - Y = Investment Property PROPERTY, MANAGED  49 MINPERIOD Num 3,0 Minimum Rental Period in Months PROPERTY, MINPERIOD  50 LEASETERM Num 3,0 Rental = Rental Period in Months PROPERTY, MINPERIOD  51 LEASESTART Date Sales = Lease term left in Years  52 SERVICE_CHARGE Char 30 Service charge text PROPERTY, SERVICEC & PROPERTY, GROUNDRENT & PROPERTY, G	29	CUSTOMFIELD5	Char	30	Custom Data Field for predetermined usage	PROPERTY.CANAL5
PROPTEXT2 Char 64k Description - Brief Press & Other PROPERTY.PROPTEXT2  PROPTEXT3 Char 64k Description - Rooms Website PROPERTY.PROPTEXT3  PROPTEXT4 Char 64k Description - Full and/or Website Page 2 PROPERTY.PROPTEXT4  PROPTEXT5 Char 64k Description - Directions PROPERTY.PROPTEXT5  PROPTEXT6 Char 64k Description - Direction PROPERTY.PROPTEXT5  PROPTEXT7 Char 64k Description - Parking PROPERTY.PROPTEXT6  PROPTEXT8 Char 64k Description - Other PROPERTY.PROPTEXT7  PROPTEXT8 Char 64k Description - Other PROPERTY.PROPTEXT8  PROPTEXT9 Char 64k Description - Rooms Portals PROPERTY.PROPTEXT8  PROPTEXT9 Char 64k Description - Rooms Portals PROPERTY.PROPTEXT8  ADDRESS0 Char 60 Building Name PROPERTY.ADDRESS0  ADDRESS1 Char 60 House Number PROPERTY.ADDRESS1  ADDRESS2 Char 60 House Number PROPERTY.ADDRESS2  ADDRESS3 Char 60 Street PROPERTY.ADDRESS3  ADDRESS3 Char 60 Area PROPERTY.ADDRESS3  ADDRESS5 Char 60 City PROPERTY.ADDRESS4  ADDRESS6 Char 60 County PROPERTY.ADDRESS6  ADDRESS6 Char 60 County PROPERTY.ADDRESS6  ADDRESS6 Char 60 County PROPERTY.ADDRESS6  ADDRESS6 Char 1 Y, N - Y = Managed Property PROPERTY.ADDRESS6  ADDRESS6 Char 1 Y, N - Y = Investment Property PROPERTY.MANAGED  INVESTMENT Char 1 Y, N - Y = Investment Property PROPERTY.MINPERIOD  Num 3,0 Minimum Rental Period in Months PROPERTY.MINPERIOD  LEASETERM Num 3,0 Rental = Rental Period in Months  PROPERTY.LEASETERM  LEASESTART Date Sales = Date the lease started PROPERTY.LEASETERM  Sales = Lease term left in Years  SERVICE_CHARGE Char 30 Service charge text PROPERTY.SERVICEC & PROPERTY.SERVICEF  GROUND_RENT Char 30 Ground rent charge text PROPERTY.SERVICEC & PROPERTY.GROUNDRENT & PROPERTY.GROUNDRENT	30	CUSTOMFIELD6	Char	30	Reserved	PROPERTY.CANAL6
PROPTEXT3 Char 64k Description – Rooms Website PROPERTY.PROPTEXT3  PROPTEXT4 Char 64k Description – Full and/or Website Page 2 PROPERTY.PROPTEXT4  PROPTEXT5 Char 64k Description – Directions PROPERTY.PROPTEXT5  PROPTEXT6 Char 64k Description – Location PROPERTY.PROPTEXT5  PROPTEXT7 Char 64k Description – Parking PROPERTY.PROPTEXT7  PROPTEXT8 Char 64k Description – Other PROPERTY.PROPTEXT7  PROPTEXT8 Char 64k Description – Other PROPERTY.PROPTEXT8  PROPTEXT9 Char 64k Description – Rooms Portals PROPERTY.PROPTEXT9  ADDRESS0 Char 60 Building Name PROPERTY.ADDRESS0  ADDRESS1 Char 60 House Number PROPERTY.ADDRESS2  ADDRESS2 Char 60 Flat/Unit No PROPERTY.ADDRESS2  ADDRESS3 Char 60 Street PROPERTY.ADDRESS3  ADDRESS3 Char 60 City PROPERTY.ADDRESS5  ADDRESS5 Char 60 City PROPERTY.ADDRESS5  ADDRESS5 Char 60 County PROPERTY.ADDRESS5  ADDRESS5 Char 60 County PROPERTY.ADDRESS5  INVESTMENT Char 1 Y, N - Y = Managed Property PROPERTY.ADDRESS6  MANAGED Char 1 Y, N - Y = Investment Property PROPERTY.MINAGED  INVESTMENT Char 1 Y, N - Y = Investment Property PROPERTY.MINAGED  INVESTMENT Char 1 Y, N - Y = Investment Property PROPERTY.MINAGED  LEASETERM Num 3,0 Minimum Rental Period in Months PROPERTY.LEASETERM  Sales = Date the lease started YYYY-MM-DD HH:MISS  SERVICE_CHARGE Char 30 Service charge text PROPERTY.SERVICE PROPERTY.SERVICEF PROPERTY.SERVICEF PROPERTY.GROUNDRENT & PROPERTY.GROUNDRENT	31	PROPTEXT	Char	64k	Description – Summary	PROPERTY.PROPTEXT
PROPTEXT4 Char 64k Description – Full and/or Website Page 2 PROPERTY. PROPTEXT5 Char 64k Description – Directions PROPTEXT6 Char 64k Description – Location PROPTEXT6 PROPTEXT7 Char 64k Description – Description — PROPERTY. PROPTEXT7 PROPTEXT7 PROPTEXT8 PROPTEXT8 Char 64k Description – Other PROPERTY. PROPTEXT8 PROPTEXT9 Char 64k Description – Other PROPERTY. PROPTEXT8 PROPTEXT9 Char 60 Building Name PROPERTY. PROPTEXT9 ADDRESS0 Char 60 House Number PROPERTY. ADDRESS0 ADDRESS1 Char 60 House Number PROPERTY. ADDRESS2 ADDRESS3 Char 60 Street PROPERTY. ADDRESS2 ADDRESS3 Char 60 Street PROPERTY. ADDRESS3 ADDRESS3 Char 60 City PROPERTY. ADDRESS3 ADDRESS5 Char 60 City PROPERTY. ADDRESS6 ADDRESS5 Char 60 County PROPERTY. ADDRESS6 INVESTMENT ADDRESS6 Char 1 Y, N - Y = Managed Property PROPERTY. ADDRESS6 INVESTMENT PROPERTY. ADDRESS6 INVESTMENT ADDRESS6 INVESTMENT Char 1 Y, N - Y = Investment Property PROPERTY. ADDRESS6 INVESTMENT PROPERTY. ADDRESS6 INVESTMENT ADDRESS6 Sales = Dase term left in Years Sales = Lease term left in Years Sales = Lease term left in Years Sales = Date the lease started PROPERTY. SERVICEC & PROPERTY. SERVICEF	32	PROPTEXT2	Char	64k	Description – Brief Press & Other	PROPERTY.PROPTEXT2
PROPTEXT5 Char 64k Description – Directions PROPERTY.PROPTEXT5  PROPTEXT6 Char 64k Description – Location PROPERTY.PROPTEXT6  PROPTEXT7 Char 64k Description – Parking PROPERTY.PROPTEXT7  PROPTEXT8 Char 64k Description – Other PROPERTY.PROPTEXT7  PROPTEXT9 Char 64k Description – Rooms Portals PROPERTY.PROPTEXT9  ADDRESSO Char 60 Building Name PROPERTY.ADDRESSO  ADDRESS1 Char 60 House Number PROPERTY.ADDRESS1  ADDRESS2 Char 60 Flat/Unit No PROPERTY.ADDRESS2  ADDRESS3 Char 60 Street PROPERTY.ADDRESS3  ADDRESS3 Char 60 Area PROPERTY.ADDRESS4  ADDRESS5 Char 60 City PROPERTY.ADDRESS4  ADDRESS5 Char 60 City PROPERTY.ADDRESS5  ADDRESS5 Char 60 County PROPERTY.ADDRESS5  ADDRESS6 Char 60 County PROPERTY.ADDRESS6  ADDRESS6 Char 1 Y, N - Y = Managed Property PROPERTY.MANAGED  INVESTMENT Char 1 Y, N - Y = Investment Property PROPERTY.MINPERIOD  Num 3,0 Minimum Rental Period in Months PROPERTY.ININPERIOD  LEASETERM Num 3,0 Rental = Rental Period in Months PROPERTY.LEASETERM  Sales = Lease term left in Years  Sales = Lease term left in Years  Sales = Date the lease started PROPERTY.LEASESTART  YYYY-MM-DD HH:MI:SS  GROUND_RENT Char 30 Service charge text PROPERTY.SERVICEC & PROPERTY.SERVICEF  PROPERTY.GROUNDRENT & PROPERTY.SERVICEC & PROPERTY.SERVICEF  PROPERTY.GROUNDRENT & PROPERTY.SERVICEC & PROPERTY.SERVICEF	33	PROPTEXT3	Char	64k	Description – Rooms Website	PROPERTY.PROPTEXT3
PROPTEXT6 Char 64k Description – Location PROPERTY.PROPTEXT6 PROPTEXT7 Char 64k Description – Parking PROPERTY.PROPTEXT7  PROPTEXT8 Char 64k Description – Other PROPERTY.PROPTEXT8 PROPTEXT9 Char 64k Description – Rooms Portals PROPERTY.PROPTEXT9  ADDRESSO Char 60 Building Name PROPERTY.ADDRESSO ADDRESS1 Char 60 House Number PROPERTY.ADDRESS1 ADDRESS2 Char 60 Flat/Unit No PROPERTY.ADDRESS2 ADDRESS3 Char 60 Street PROPERTY.ADDRESS3  ADDRESS3 Char 60 Area PROPERTY.ADDRESS3  ADDRESS5 Char 60 City PROPERTY.ADDRESS4 ADDRESS5 Char 60 County PROPERTY.ADDRESS5 ADDRESS6 Char 60 County PROPERTY.ADDRESS6  MANAGED Char 1 Y, N - Y = Managed Property PROPERTY.MANAGED  INVESTMENT Char 1 Y, N - Y = Investment Property PROPERTY.MANAGED  Num 3,0 Rental = Rental Period in Months PROPERTY.LEASETERM  Sales = Lease term left in Years  Sales = Lease term left in Years  Sales = Date the lease started PROPERTY.LEASESTART  PROPERTY.SERVICEC & PROPERTY.SERVICEF PROPERTY.SERVICEC & PROPERTY.SERVICEF PROPERTY.SERVICEC & PROPERTY.SERVICEF PROPERTY.SERVICEC & PROPERTY.SERVICEF PROPERTY.GROUNDRENT & PROPERTY.GROUNDRENT	34	PROPTEXT4	Char	64k	Description – Full and/or Website Page 2	PROPERTY.PROPTEXT4
PROPTEXT7 Char 64k Description - Parking PROPERTY.PROPTEXT7  PROPTEXT8 Char 64k Description - Other PROPERTY.PROPTEXT8  PROPTEXT9 Char 64k Description - Rooms Portals PROPERTY.PROPTEXT9  ADDRESS0 Char 60 Building Name PROPERTY.ADDRESS0  ADDRESS1 Char 60 House Number PROPERTY.ADDRESS1  ADDRESS2 Char 60 Flat/Unit No PROPERTY.ADDRESS2  ADDRESS3 Char 60 Street PROPERTY.ADDRESS3  ADDRESS3 Char 60 Area PROPERTY.ADDRESS3  ADDRESS4 Char 60 City PROPERTY.ADDRESS5  ADDRESS5 Char 60 County PROPERTY.ADDRESS5  ADDRESS6 Char 60 County PROPERTY.ADDRESS5  ADDRESS6 Char 1 Y, N - Y = Managed Property PROPERTY.ADDRESS6  MANAGED Char 1 Y, N - Y = Managed Property PROPERTY.MANAGED  INVESTMENT Char 1 Y, N - Y = Investment Property PROPERTY.MINPERIOD  MINPERIOD Num 3,0 Minimum Rental Period in Months PROPERTY.INVESTMENT  LEASETERM Num 3,0 Rental = Rental Period in Months PROPERTY.LEASETERM  Sales = Lease term left in Years  Sales = Date the lease started YYYY-MN-DD HH:MI:SS  SERVICE_CHARGE Char 30 Service charge text PROPERTY.SERVICEC & PROPERTY.SERVICEF  SGOUND_RENT Char 30 Ground rent charge text PROPERTY.SERVICEC & PROPERTY.SERVICEF	35	PROPTEXT5	Char	64k	Description – Directions	PROPERTY.PROPTEXT5
PROPTEXTB Char 64k Description - Other PROPERTY.PROPTEXTB PROPTEXT9 Char 64k Description - Rooms Portals PROPERTY.PROPTEXT9  ADDRESS0 Char 60 Building Name PROPERTY.ADDRESS0  ADDRESS1 Char 60 Flat/Unit No PROPERTY.ADDRESS2 ADDRESS3 Char 60 Street PROPERTY.ADDRESS3 ADDRESS3 Char 60 Area PROPERTY.ADDRESS3 ADDRESS4 ADDRESS5 Char 60 City PROPERTY.ADDRESS5 ADDRESS5 Char 60 City PROPERTY.ADDRESS5  ADDRESS6 Char 60 County PROPERTY.ADDRESS5  ADDRESS6 Char 60 County PROPERTY.ADDRESS6  ADDRESS6 AD	36	PROPTEXT6	Char	64k	Description – Location	PROPERTY.PROPTEXT6
PROPTEXT9 Char 64k Description - Rooms Portals PROPERTY.PROPTEXT9  ADDRESSO Char 60 Building Name PROPERTY.ADDRESSO  ADDRESS1 Char 60 House Number PROPERTY.ADDRESS1  ADDRESS2 Char 60 Flat/Unit No PROPERTY.ADDRESS2  ADDRESS3 Char 60 Street PROPERTY.ADDRESS3  ADDRESS3 Char 60 Area PROPERTY.ADDRESS3  ADDRESSS Char 60 City PROPERTY.ADDRESS5  ADDRESSS Char 60 County PROPERTY.ADDRESS5  ADDRESS6 Char 60 County PROPERTY.ADDRESS6  ADDRESS6 Char 60 County PROPERTY.ADDRESS6  ADDRESS6 Char 1 Y, N - Y = Managed Property PROPERTY.ADDRESS6  MANAGED Char 1 Y, N - Y = Investment Property PROPERTY.INVESTMENT  MINPERIOD Num 3,0 Minimum Rental Period in Months PROPERTY.MINPERIOD  LEASETERM Num 3,0 Rental = Rental Period in Months PROPERTY.LEASETERM  LEASESTART Date Sales = Date the lease started YYYY-MM-DD HI-MI:SS  SERVICE_CHARGE Char 30 Service charge text PROPERTY.SERVICEGE PROPERTY.GROUNDRENT	37	PROPTEXT7	Char	64k	Description – Parking	PROPERTY.PROPTEXT7
ADDRESSO Char 60 Building Name PROPERTY.ADDRESSO  41 ADDRESS1 Char 60 House Number PROPERTY.ADDRESS1  42 ADDRESS2 Char 60 Flat/Unit No PROPERTY.ADDRESS2  43 ADDRESS3 Char 60 Street PROPERTY.ADDRESS3  44 ADDRESS4 Char 60 Area PROPERTY.ADDRESS4  45 ADDRESS5 Char 60 City PROPERTY.ADDRESS5  46 ADDRESS6 Char 60 County PROPERTY.ADDRESS5  47 MANAGED Char 1 Y, N - Y = Managed Property PROPERTY.ADDRESS6  48 INVESTMENT Char 1 Y, N - Y = Investment Property PROPERTY.INVESTMENT  49 MINPERIOD Num 3,0 Minimum Rental Period in Months PROPERTY.MINPERIOD  50 LEASETERM Num 3,0 Rental = Rental Period in Months PROPERTY.LEASETERM  51 LEASESTART Date Sales = Date the lease started YYYY-MM-DD HH:MI:SS  52 SERVICE_CHARGE Char 30 Service charge text PROPERTY.GROUNDRENT & PROPERTY.GROUNDRENT	38	PROPTEXT8	Char	64k	Description – Other	PROPERTY.PROPTEXT8
ADDRESS1 Char 60 House Number PROPERTY.ADDRESS1  42 ADDRESS2 Char 60 Flat/Unit No PROPERTY.ADDRESS2  43 ADDRESS3 Char 60 Street PROPERTY.ADDRESS3  44 ADDRESS4 Char 60 Area PROPERTY.ADDRESS4  45 ADDRESS5 Char 60 City PROPERTY.ADDRESS5  46 ADDRESS6 Char 60 County PROPERTY.ADDRESS6  47 MANAGED Char 1 Y, N - Y = Managed Property PROPERTY.ADDRESS6  48 INVESTMENT Char 1 Y, N - Y = Investment Property PROPERTY.INVESTMENT  49 MINPERIOD Num 3,0 Minimum Rental Period in Months PROPERTY.MINPERIOD  50 LEASETERM Num 3,0 Rental = Rental Period in Months PROPERTY.LEASETERM  51 LEASESTART Date Sales = Lease term left in Years  52 SERVICE_CHARGE Char 30 Service charge text PROPERTY.SERVICEC & PROPERTY.SERVICEF  53 GROUND_RENT Char 30 Ground rent charge text PROPERTY.GROUNDRENT & PROPERTY.GROUNDRENF	39	PROPTEXT9	Char	64k	Description – Rooms Portals	PROPERTY.PROPTEXT9
ADDRESS2 Char 60 Flat/Unit No PROPERTY.ADDRESS2  ADDRESS3 Char 60 Street PROPERTY.ADDRESS3  ADDRESS4 Char 60 Area PROPERTY.ADDRESS4  ADDRESS5 Char 60 City PROPERTY.ADDRESS5  ADDRESS6 Char 60 County PROPERTY.ADDRESS6  ADDRESS6 Char 60 County PROPERTY.ADDRESS6  ADDRESS6 Char 1 Y, N - Y = Managed Property PROPERTY.ADDRESS6  INVESTMENT Char 1 Y, N - Y = Investment Property PROPERTY.INVESTMENT  MINPERIOD Num 3,0 Minimum Rental Period in Months PROPERTY.MINPERIOD  LEASETERM Num 3,0 Rental = Rental Period in Months PROPERTY.LEASETERM  LEASESTART Date Sales = Date the lease started PROPERTY.LEASETERM  SERVICE_CHARGE Char 30 Service charge text PROPERTY.SERVICEC & PROPERTY.SERVICEF  GROUND_RENT Char 30 Ground rent charge text PROPERTY.GROUNDRENT	40	ADDRESS0	Char	60	Building Name	PROPERTY.ADDRESSO
ADDRESS3 Char 60 Street PROPERTY.ADDRESS3  44 ADDRESS4 Char 60 Area PROPERTY.ADDRESS4  45 ADDRESS5 Char 60 City PROPERTY.ADDRESS5  46 ADDRESS6 Char 60 County PROPERTY.ADDRESS6  47 MANAGED Char 1 Y, N - Y = Managed Property PROPERTY.MANAGED  48 INVESTMENT Char 1 Y, N - Y = Investment Property PROPERTY.INVESTMENT  49 MINPERIOD Num 3,0 Minimum Rental Period in Months PROPERTY.MINPERIOD  50 LEASETERM Num 3,0 Rental = Rental Period in Months PROPERTY.LEASETERM  51 LEASESTART Date Sales = Date the lease started PROPERTY.LEASESTART  52 SERVICE_CHARGE Char 30 Service charge text PROPERTY.SERVICEC & PROPERTY.SERVICEF  53 GROUND_RENT Char 30 Ground rent charge text PROPERTY.GROUNDRENT & PROPERTY.GROUNDRENT	41	ADDRESS1	Char	60	House Number	PROPERTY.ADDRESS1
ADDRESS4 Char 60 Area PROPERTY.ADDRESS4  45 ADDRESS5 Char 60 City PROPERTY.ADDRESS5  46 ADDRESS6 Char 60 County PROPERTY.ADDRESS6  47 MANAGED Char 1 Y, N - Y = Managed Property PROPERTY.MANAGED  48 INVESTMENT Char 1 Y, N - Y = Investment Property PROPERTY.INVESTMENT  49 MINPERIOD Num 3,0 Minimum Rental Period in Months PROPERTY.MINPERIOD  50 LEASETERM Num 3,0 Rental = Rental Period in Months PROPERTY.LEASETERM  51 LEASESTART Date Sales = Date the lease started PROPERTY.LEASESTART  52 SERVICE_CHARGE Char 30 Service charge text PROPERTY.SERVICEC & PROPERTY.SERVICEF  53 GROUND_RENT Char 30 Ground rent charge text PROPERTY.GROUNDRENT	42	ADDRESS2	Char	60	Flat/Unit No	PROPERTY.ADDRESS2
ADDRESSS Char 60 City PROPERTY.ADDRESSS  ADDRESS6 Char 60 County PROPERTY.ADDRESS6  MANAGED Char 1 Y, N - Y = Managed Property PROPERTY.MANAGED  INVESTMENT Char 1 Y, N - Y = Investment Property PROPERTY.INVESTMENT  MINPERIOD Num 3,0 Minimum Rental Period in Months PROPERTY.MINPERIOD  LEASETERM Num 3,0 Rental = Rental Period in Months PROPERTY.LEASETERM  LEASESTART Date Sales = Date the lease started PROPERTY.LEASESTART  SERVICE_CHARGE Char 30 Service charge text PROPERTY.SERVICEC & PROPERTY.SERVICEF  GROUND_RENT Char 30 Ground rent charge text PROPERTY.GROUNDRENT & PROPERTY.GROUNDRENF	43	ADDRESS3	Char	60	Street	PROPERTY.ADDRESS3
ADDRESS6 Char 60 County PROPERTY.ADDRESS6  MANAGED Char 1 Y, N - Y = Managed Property PROPERTY.MANAGED  INVESTMENT Char 1 Y, N - Y = Investment Property PROPERTY.INVESTMENT  MINPERIOD Num 3,0 Minimum Rental Period in Months PROPERTY.MINPERIOD  LEASETERM Num 3,0 Rental = Rental Period in Months Sales = Lease term left in Years  LEASESTART Date Sales = Date the lease started YYYY-MM-DD HH:MI:SS  SERVICE_CHARGE Char 30 Service charge text PROPERTY.SERVICEC & PROPERTY.SERVICEF  GROUND_RENT Char 30 Ground rent charge text PROPERTY.GROUNDRENT & PROPERTY.GROUNDRENF	44	ADDRESS4	Char	60	Area	PROPERTY.ADDRESS4
MANAGED Char 1 Y, N - Y = Managed Property PROPERTY.MANAGED  INVESTMENT Char 1 Y, N - Y = Investment Property PROPERTY.INVESTMENT  MINPERIOD Num 3,0 Minimum Rental Period in Months PROPERTY.MINPERIOD  LEASETERM Num 3,0 Rental = Rental Period in Months Sales = Lease term left in Years  LEASESTART Date Sales = Date the lease started YYYY-MM-DD HH:MI:SS  SERVICE_CHARGE Char GROUND_RENT Char Char Char Char Char Char Char Char	45	ADDRESS5	Char	60	City	PROPERTY.ADDRESS5
INVESTMENT Char 1 Y, N - Y = Investment Property PROPERTY.INVESTMENT  MINPERIOD Num 3,0 Minimum Rental Period in Months PROPERTY.MINPERIOD  LEASETERM Num 3,0 Rental = Rental Period in Months Sales = Lease term left in Years  LEASESTART Date Sales = Date the lease started YYYY-MM-DD HH:MI:SS  SERVICE_CHARGE Char GROUND_RENT Char Char Char Char Char Char Char Char	46	ADDRESS6	Char	60	County	PROPERTY.ADDRESS6
MINPERIOD  Num 3,0 Minimum Rental Period in Months  PROPERTY.MINPERIOD  LEASETERM  Num 3,0 Rental = Rental Period in Months Sales = Lease term left in Years  LEASESTART  Date  Sales = Date the lease started YYYY-MM-DD HH:MI:SS  SERVICE_CHARGE  Char 30 Service charge text  PROPERTY.LEASESTART  PROPERTY.SERVICEC & PROPERTY.SERVICEF  GROUND_RENT  Char 30 Ground rent charge text  PROPERTY.GROUNDRENT & PROPERTY.GROUNDRENF	47	MANAGED	Char	1	Y, N - Y = Managed Property	PROPERTY.MANAGED
LEASETERM  Num  3,0  Rental = Rental Period in Months Sales = Lease term left in Years  LEASESTART  Date  Sales = Date the lease started YYYY-MM-DD HH:MI:SS  SERVICE_CHARGE Char  GROUND_RENT  Char	48	INVESTMENT	Char	1	Y, N - Y = Investment Property	PROPERTY.INVESTMENT
Sales = Lease term left in Years  LEASESTART  Date  Sales = Date the lease started YYYY-MM-DD HH:MI:SS  SERVICE_CHARGE  Char	49	MINPERIOD	Num	3,0	Minimum Rental Period in Months	PROPERTY.MINPERIOD
YYYY-MM-DD HH:MI:SS  SERVICE_CHARGE Char 30 Service charge text PROPERTY.SERVICEC & PROPERTY.SERVICEF  GROUND_RENT Char 30 Ground rent charge text PROPERTY.GROUNDRENT & PROPERTY.GROUNDRENF	50	LEASETERM	Num	3,0		PROPERTY.LEASETERM
GROUND_RENT Char 30 Ground rent charge text PROPERTY.GROUNDRENT & PROPERTY.GROUNDRENF	51	LEASESTART	Date			PROPERTY.LEASESTART
_	52	SERVICE_CHARGE	Char	30	Service charge text PROPERTY.SERVICEC & PROPERTY.SERVICEF	
54 NEGOTIATOR Char 10 Negotiator Code/Reference PROPERTY.NEGOTIATOR	53	GROUND_RENT	Char	30	Ground rent charge text	PROPERTY.GROUNDRENT & PROPERTY.GROUNDRENF
•	54	NEGOTIATOR	Char	10	Negotiator Code/Reference	PROPERTY.NEGOTIATOR



### **Data Notes**

### All recurring fields

There are no unlimited recurring fields in this specification. The format has been fixed to accommodate the limits of Estates IT and working with the Property record only. This export only requires access to property data and does not reference rooms specifically except through the description fields.

### Field 19 – SUMMARY – Description – Brief

This is called "Brief Description - Lists & Websites" in the software.

There is a 300 character or 3 sentences display limit on this field as per the Rightmove specification requirements. The extended specification will contain the full PROPTEXT field this is based from.

### Field 20 – DESCRIPTION – Description – Full

The original feed has been modified so that this field only uploads text from the PROPERTY.

PROPTEXT4 field in PCHomes. Rooms details are no longer directly included in this field.

The rooms details are uploaded via PROPTEXT3 and/or PROPTEXT9 and are added to PROPTEXT4 (or PROPTEXT) to make this information.

### Field 81 - MEDIA\_DOCUMENT\_00 - Particulars Held Online

PDF particulars that may be held for a property are also held online. These are not directly uploaded in the upload process. See "Other Media and Links" for information on URL format.

### Field 22 - STATUS\_ID

Estates IT holds different status values from the ones in this feed. The values are cross mapped to suit this specification. The source values for this field and their mappings are:

Estates IT Value (PROPERTY.PROPSTAT)	Feed Value	Estates IT Value (PROPERTY.PROPSTAT)	Feed Value
Available	0 – Available	Unrecognised values default to	0 – Available
BOM	0 – Available		
Completed	1 – SSTC	Value not used – no mapping	2 – SSTCM (Scotland only)
Exchanged	1 – SSTC	Value not used – no mapping	4 – Reserved
Let	5 – Let Agreed		
Promotion	0 – Available	On some exports Sold & Let are mapped	
SSTC	1 – SSTC	Completed	6 – Sold
Sold	1 – SSTC	Exchanged	6 – Sold
Under Offer	3 – Under Offer	Let	7 – Let
Valuation	0 – Available		



### Field 27 - PRICE\_QUALIFIER

Estates IT holds different price qualifier values from the ones in this feed. The values are cross mapped to suit this specification. The source values for this field and their mappings are:

Estates IT Value (PROPERTY.PRICEASKP)	Feed Value	Estates IT Value (PROPERTY.PRICEASKP)	Feed Value
Asking price of	0 – Default	Unrecognised values default to	0 – Default
Auction guide price of	2 – Guide Price		
Fixed Price	3 – Fixed Price	Value not used – no mapping	9 – Shared Ownership
Guide Price	2 – Guide Price	Value not used – no mapping	10 – Offers Over
Keen to sell	0 – Default	Value not used – no mapping	11 – Part Buy Part Rent
Must be seen	0 – Default		
Offers above	4 – Offers in Excess of		
Offers in excess of	4 – Offers in Excess of		
Offers in the region of	5 – OIRO		
Price On Application	1 – POA		
Prices from	7 – From		
Reduced	0 – Default		
Reduced for Quick Sale	0 – Default		
Sale by Tender	6 – Sale by Tender		

### Field 36 – LET\_FURN\_ID

Estates IT supports multi Furnished statuses via the use of its Match Flag technology. Note that Position 35 and 38 in the matches are effectively the same value. These are used to determine the LET\_FURN\_ID value:

Estates IT Mapping	Estates IT Meaning	Feed Value
Position 35/38 for PROPERTY.MATCHFLAG >= 2 And Position 37 for PROPERTY.MATCHFLAG >= 2	Fully Furnished/Furnished/Unfurnished	4 - Furnished/Un Furnished
Position 35 for PROPERTY.MATCHFLAG >= 2 And Position 38 for PROPERTY.MATCHFLAG >= 2	Fully Furnished/Furnished	0 – Furnished
Position 35 for PROPERTY.MATCHFLAG >= 2	Fully Furnished	0 – Furnished
Position 36 for PROPERTY.MATCHFLAG >= 2	Part Furnished	1 – Part Furnished
Position 37 for PROPERTY.MATCHFLAG >= 2	Unfurnished	2 – Unfurnished
Position 38 for PROPERTY.MATCHFLAG >= 2	Furnished	0 – Furnished
If none of the above is ticked on	Unknown or not specified	3 – Not Specified

### Field 35 - LET\_TYPE\_ID

The mapping for the Let Type ID is not determined by one Estates IT data field alone. The data values for PROPERTY.MARKET, PROPERTY.PRICETYPE and PROPERTY.PROPTENU are used. The mapping of data and how it arrives at its value is shown below:

Estates IT Mapping	Feed Value
PROPERTY.MARKET = 2	4 – Commercial
Position 52 for PROPERTY.MATCHFLAG >= 2	2 – Short Term
No PROPERTY.PROPTENU supplied	0 – Not Specified
PROPERTY.PROPTENU = "Student"	3 – Student
PROPERTY.PROPTENU = "Short Let", "One Month", "3 Months", "1 Week", "Holiday"	2 – Short Term
Any other PROPERTY.PROPTENU value (Default)	1 – Long Term

### Field 48 – TENURE\_TYPE\_ID

The mapping for the Tenure Type ID is determined by the Property Tenure value (PROPERTY.PROPTENU) stored in Estates IT. Estates IT allows for more combinations of values than that support by the feed. The mappings are shown below:

Estates IT Value (PROPERTY.PROPTENU)	Feed Value	Estates IT Value (PROPERTY.PROPTENU)	Feed Value
Sales Values		Lettings Values	
Freehold	1 – Freehold	1 Month	2 – Leasehold
LH+ShareFH	5 – Share of Freehold	3 Months	2 – Leasehold
Leasehold	2 – Leasehold	4 Week	2 – Leasehold
Long Lease	2 – Leasehold	AST	2 – Leasehold
Share of Freehold	5 – Share of Freehold	Annual	2 – Leasehold
Short Lease	2 – Leasehold	Month	2 – Leasehold
Any other value (Default)	1 – Freehold	One Month	2 – Leasehold
		Qtr	2 – Leasehold
Value not used – no mapping	3 – Feudal	Short Lease	2 – Leasehold
Value not used – no mapping	4 – Commonhold	Short Let	2 – Leasehold
		Six Month	2 – Leasehold



### Field 28 - PROP\_SUB\_ID - Mapping to Output - From Rightmove Specification 2008

The cross-reference values shown below is what Rightmove will use from the number values given. PCHomes supports the undocumented RM code of 26 for House.

PROP\_SUB\_ID could optionally be replaced with PROPERTY.PROPTYPE directly in the mapping output so that property types can be managed directly from Estates IT without cross mapping.

	Rightmove Mapping	PROP_SUB_ID	Rightmove Mapping
0	Not Specified	51	Garages
1	Terraced	52	Farm House
2	End of Terrace	53	Equestrian
3	Semi-Detached	56	Duplex
4	Detached	59	Triplex
5	Mews	62	Longere
6	Cluster House	65	Gite
7	Ground Flat	68	Barn
8	Flat	71	Trulli
9	Studio	74	Mill
10	Ground Maisonette	77	Ruins
11	Maisonette	80	Restaurant
12	Bungalow	83	Cafe
13	Terraced Bungalow	86	Mill
14	Semi-Detached Bungalow	89	Trulli
15	Detached Bungalow	92	Castle
16	Mobile Home	95	Village House
17	Hotel	101	Cave House
18	Guest House	104	Cortijo
19	Commercial Property	107	Farm Land
20	Land	110	Plot
21	Link Detached House	113	Country House
22	Town House	116	Stone House
23	Cottage	117	Caravan
24	Chalet	118	Lodge
27	Villa	119	Log Cabin
28	Apartment	120	Manor House
29	Penthouse	121	Stately Home
30	Finca	125	Off-Plan
43	Barn Conversion	128	Semi-detached Villa
44	Serviced Apartments	131	Detached Villa
45	Parking	134	Bar
46	Sheltered Housing	137	Shop
47	Retirement Property	140	Riad
48	House Share	141	House Boat
49	Flat Share	142	Hotel Room



50 Park Home

## Field 28 - PROP\_SUB\_ID - Current Mapping from Estates IT

The types below are the values held in Estates IT and now the upload module maps them to the equivalent PROP\_SUB\_ID. Additional mappings can be added in custom versions.

PROP_SUB_ID	Estates IT Value	PROP_SUB_ID	Estates IT Value
26	Empty	20	Land
8	1st Floor Flat	19	Light Industrial
8	2nd Floor Flat	21	Link Detached
28	Apartment	19	Live/Work
12	BUNGALOW (If contained and no other match)	8	Loft
8	Bedsit	11	Maisonette
20	Building Plot	8	Maisonette
12	Bungalow	5	Mews
24	Chalet	8	Middle Floor Flat
6	Cluster	16	Mobile Home
6	Cluster House	19	Office
19	Commercial	29	Penthouse
8	Conversion	8	Purpose Built
23	Cottage	47	Retirement
4	Detached	8	Room
15	Detached Bungalow	8	Room To Let
2	End Of Terrace	9	STUDIO (If contained and no other match)
8	Ex Local Authority	3	Semi Detached
8	F	3	Semi-Detached
8	FLAT (If contained and no other match)	14	Semi-Detached Bungalow
8	First Floor Flat	44	Serviced Apartment
8	Flat	44	Serviced Aptmt
8	Flat Above Shops	19	Shop
49	Flatshare	9	Studio
51	Garage	9	Studio Flat
8	Garden Flat	1	Terraced
7	Ground Floor Flat	13	Terraced Bungalow
10	Ground Maisonette	1	Terraced House
18	Guest House	8	Top Floor Flat
26	H	22	Town House
26	HOUSE (If contained and no other match)	25	Unique
17	Hotel	8	Warehouse Conversion
26	House	8	X
141	Houseboat		



## **Optional Extended Fields**

#### **Extended Feed - Field 10 - MATCHFLAGS**

This field is a 200 character string with switches for property attributes. Each position in the string is important and the list is predefined.

When the value is a position is 3 or 2 then the value is "on"

When the value in a position is 1 or 0 then the value is "off"

Below is a table of the 188 flags and what they represent, note that last 12 characters of the 200 are currently unused.

Index	Group	Meaning
1	Heating	Double Glazed
2	Heating	Central Heating
3	Heating	Communal Heating
4	Building	Fitted Kitchen
5	Building	Guest Cloakroom
6	Accessibility	Disabled Features
7	Accessibility	Wheelchair Friendly
8	Parking	Garage
9	Parking	Off-street Parking
10	Parking	Shared Driveway
11	Parking	Residents Parking
12	Parking	Parking
13	Rules	Smokers Allowed
14	Outside Space	Balcony
15	Building	French Windows
16	Building	Conservatory
17	Outside Space	Patio
18	Outside Space	Garden
19	Outside Space	Front Garden
20	Outside Space	Back Garden
21	Outside Space	Roof Garden
22	Outside Space	Communal Garden

Index	Group	Meaning
23	Building	Waterfront
24	Outside Space	Paddock
25	Building	Swimming Pool
26	Heating	Gas Central Heating
27	Building	High Ceilings
28	Building	Wood Floors
29	Building	Period Features
30	Building	Fireplace
31	Security	Alarm
32	Security	Entryphone
33	Security	Porter
34	Accessibility	Lift
35	Furniture	Fully Furnished
36	Furniture	Part Furnished
37	Furniture	Unfurnished
38	Furniture	Furnished
39	Building	Shower
40	Furniture	TV
41	Furniture	Cable
42	Furniture	Satellite
43	Furniture	DVD
44	Furniture	Microwave



Index	Group	Meaning
45	Furniture	Fridge/Freezer
46	Furniture	Washing Machine
47	Furniture	Dryer
48	Furniture	Dishwasher
49	Rules	Pets Allowed
50	Bills	Bills Included
51	Building	Separate WC
52	Rules	Avail. Short Let
53	Sharing	Shared Accommodation
54	Sharing	Sharers Considered
55	Sharing	Shared Living Room
56	Rules	Couple allowed
57	Rules	Couples not allowed
58	Rules	DSS Accepted
59	Rules	DSS Excluded
60	Rules	DSS Only
61	Rules	Students Accepted
62	Rules	Students Excluded
63	Rules	Students Only
64	Rules	Chain Free
65	Rules	Auction
66	Rules	Business For Sale
67	Rules	Repossession
68	Rules	Retirement
69	Rules	Tenanted
70	Rules	No maximum stay
71	Rules	Landlord Rules
72	Bills	Concierge
73	Bills	Gym access
74	Bills	Pool access

Index	Group	Meaning
75	Bills	Internet (Bills Included)
76	Bills	Telephone (Bills Included)
77	Bills	Wifi (Bills Included)
78	Bills	Council tax (Bills Included)
79	Bills	Water (Bills Included)
80	Bills	Gas (Bills Included)
81	Bills	Electricity (Bills Included)
82	Bills	TV Licence (Included)
83	Bills	Satellite/Cable (Bills Included)
84	Bills	Cleaning (Bills Included)
85	Bills	Free Cleaning service
86	Outside Space	Terrace
87	Outside Space	Roof Terrace
88	Outside Space	Private Garden
89	Outside Space	Enclosed Garden
90	Outside Space	Rear Garden
91	Outside Space	Outbuildings
92	Outside Space	Tennis Court
93	Area	Sea Views
94	Area	Near Beach
95	Area	Country Views
96	Area	Near Schools
97	Outside Space	Shared Balcony
98	Outside Space	Shared Garden
99	Outside Space	Shared Terrace
100	Heating	Air Conditioning
101	Heating	Eco-Friendly Heating
102	Heating	Electric Heating
103	Heating	Gas Heating
104	Heating	Night Storage Heating



Index	Group	Meaning
105	Heating	Oil Heating
106	Heating	Solar Heating
107	Heating	Solar Water Heating
108	Heating	Under Floor Heating
109	Heating	Partial Heating
110	Heating	No Heating
111	Heating	Shared Heating
112	Heating	Heating Unit
113	Heating	Other heating system
114	Heating	Whole house electric heating
115	Parking	Allocated Parking
116	Parking	Communal Parking
117	Parking	Covered Parking
118	Parking	Driveway
119	Parking	Gated Parking
120	Parking	On Street Parking
121	Parking	Rear Parking
122	Parking	Permit Parking
123	Parking	Private Parking
124	Parking	Underground Parking
125	Parking	Single Garage
126	Parking	Double Garage
127	Accessibility	Not suitable for wheelchair users
128	Accessibility	Level access
129	Accessibility	Ramped access
130	Accessibility	Wet room
131	Accessibility	Wide doorways
132	Accessibility	Accessibility
133	Utilities	Electricity Connected
134	Utilities	Gas Connected

Index	Group	Meaning
135	Utilities	Water Connected
136	Utilities	Telephone Connected
137	Utilities	Fibre Optic Connected
138	Utilities	Broadband Connected
139	Utilities	Wifi Connected
140	Building	Ensuite Bathroom
141	Building	Window
142	Building	Window view courtyard
143	Building	Window view street
144	Building	Loft
145	Building	Basement
146	Building	Serviced
147	Building	Utility Room
148	Building	Basement Entrance
149	Building	Ground Floor Entrance
150	Building	1st Floor Entrance
151	Building	2nd Floor Entrance
152	Building	Entrance Higher than 2nd floor (no lift)
153	Building	Entrance Higher than 2nd floor (with lift)
154	Security	Independent key
155	Security	Secured building
156	Area	Bars at proximity
157	Area	Fantastic location
158	Area	Restaurants
159	Area	Close to the tube
160	Area	Bus Nearby
161	Area	Seafront
162	Area	Rural
163	Area	Urban
164	Area	Golf Course

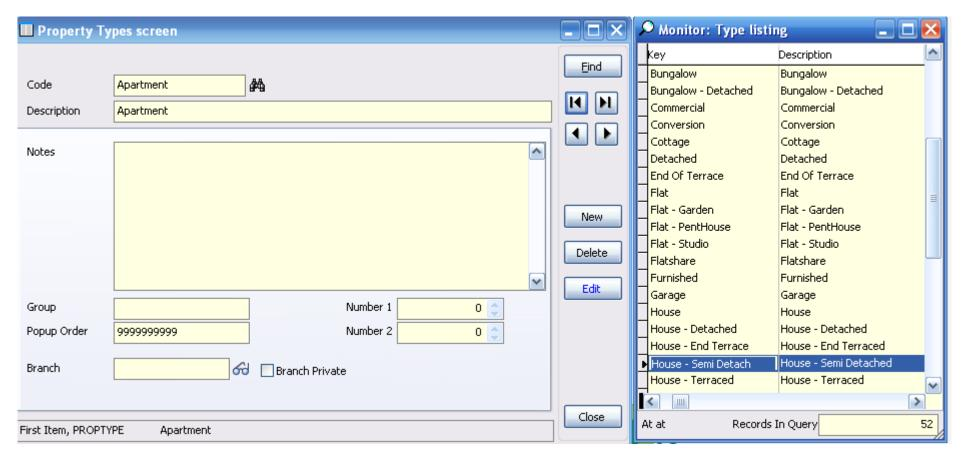


Index	Group	Meaning
165	Area	Fishing Rights
166	Furniture	Chest of drawers
167	Furniture	Standalone wardrobe
168	Furniture	Shelving
169	Furniture	Double bed
170	Furniture	Twin bed
171	Furniture	Single bed
172	Furniture	Oven
173	Furniture	Equipped kitchen
174	Furniture	Desk
175	Furniture	Built-in wardrobe
176	Furniture	Private Bath
177	Furniture	Private Shower

Index	Group	Meaning
178	Furniture	Private WC
179	Furniture	Exterior
180	Furniture	Storage
181	Furniture	Drying rack
182	Condition	Excellent Condition
183	Condition	Good Condition
184	Condition	Some work needed
185	Condition	Average Condition
186	Condition	Work required throughout
187	Condition	Needs Modernisation
188	Condition	Major renovation required

#### Extended Feed - Field 11 - PROPTYPE

This is the Estates IT systems "Property Type" field. This field is a field which the client can add, remove or change values in. Each property is and must be assigned one of these values. The two current values are shown below. It is the code column value that is output. These values are cross mapped to the Rightmove output in Field PROP\_SUB\_ID. This field is also cross mapped for other portals that Estates IT feed too. Please refer back to Estates IT if these values are to be changed in any way to ensure full compatibility.



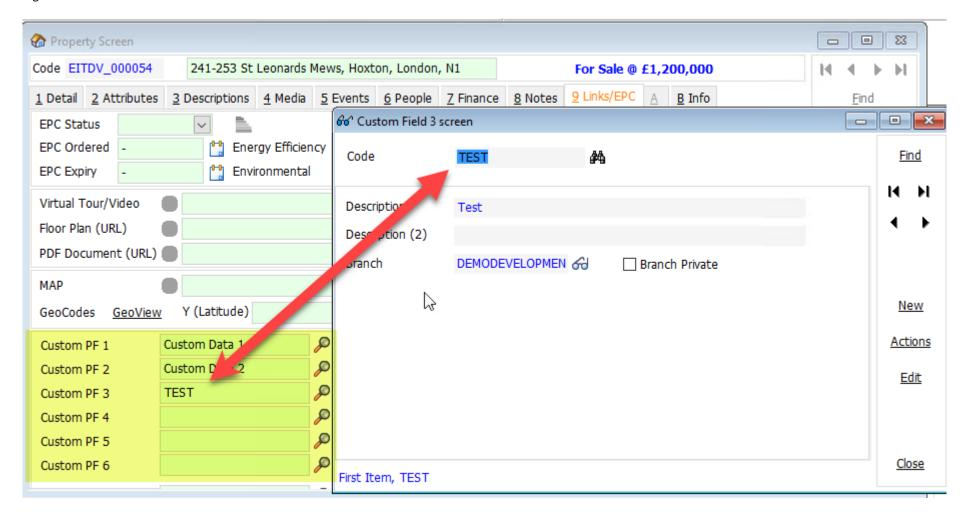
### Extended Feed - Field 11 - PROPTYPE - Current Values

Estates IT Value	Estates IT Description	Estates IT Value	Estates IT Description
Apartment	Apartment	Maisonette	Maisonette
Bedsit	Bedsit	Mansion Block	Mansion Block
Building Plot	Building Plot	Mews	Mews
Bungalow	Bungalow	Office	Office
Bungalow - Detached	Bungalow - Detached	Office - Building	Office - Building
Commercial	Commercial	Parking	Parking
Conversion	Conversion	Part Furnished	Part Furnished
Cottage	Cottage	Penthouse	Penthouse
Detached	Detached	Public House	Public House
End Of Terrace	End Of Terrace	Purpose Built	Purpose Built
Flat	Flat	Restaurant	Restaurant
Flat - Garden	Flat - Garden	Retirement	Retirement
Flat - PentHouse	Flat - PentHouse	Room To Let	Room To Let
Flat - Studio	Flat - Studio	Semi Detached	Semi Detached
Flatshare	Flatshare	Serviced Apartment	Serviced Apartment
Furnished	Furnished	Shop	Shop
Garage	Garage	Studio	Studio
House	House	Studio Space	Studio Space
House - Detached	House - Detached	Terraced	Terraced
House - End Terrace	House - End Terraced	Town House	Town House
House - Semi Detach	House - Semi Detached	Unfurnished	Unfurnished
House - Terraced	House - Terraced	Warehouse	Warehouse
Investment	Investment	Warehouse Conversion	Warehouse Conversion
Land	Land	X	Ex Council
Light Industrial	Light Industrial	Yard	Yard
Live/Work	Live/Work		
Loft	Loft		



#### Extended Feed - Field 25 to Field 30 - CUSTOMFIELD1 to CUSTOMFIELD6

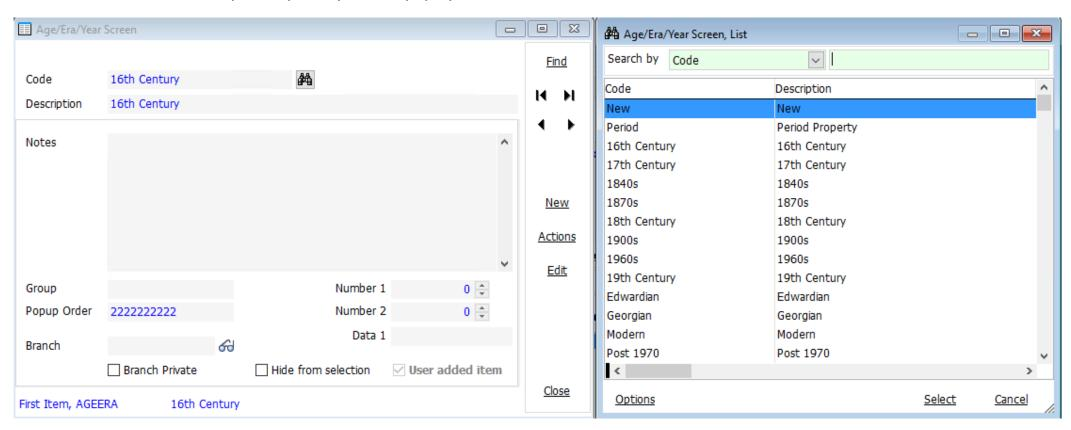
These fields are custom fields and the client can add, remove or change values in it. Each property is assigned one of these values. What they represent will be agreed with the client and may or may not be relevant for the website. e.g.



#### Extended Feed - Field 13 - AGEERA

This field is a category field and the client can add, remove or change values in it. However, these values are recognised in cross mappings to other portals and only additions are recommended.

IMPORTANT NOTE: The value "New" represents specifically whether a property is a new build/home Field 61.

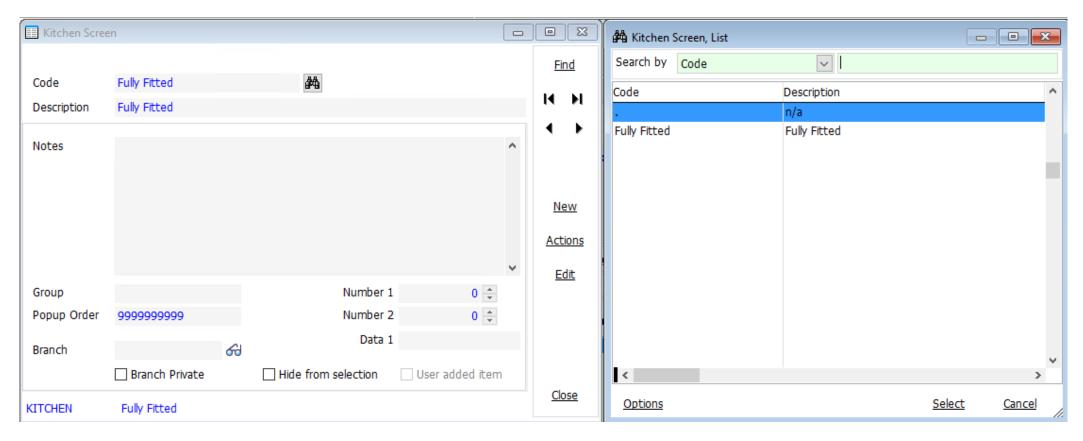


Estates IT Value	Estates IT Description	Estates IT Value	Estates IT Description
1900s	1900s	19th Century	19th Century
Modern	Modern	Post 1970	Post 1970
New	New	Post War	Post War
Period	Period Property	Pre War	Pre War
16th Century	16th Century	Victorian	Victorian
17th Century	17th Century	Edwardian	Edwardian
18th Century	18th Century	Georgian	Georgian



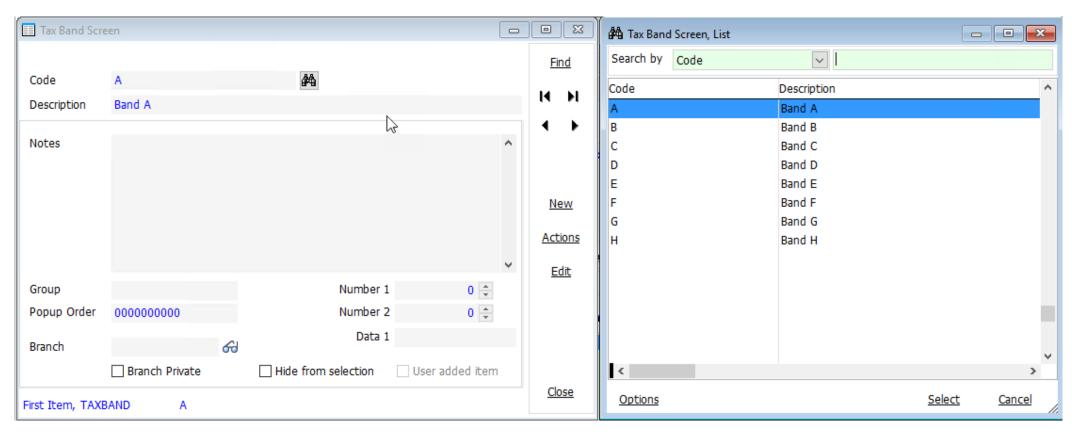
#### Extended Feed - Field 12 - KITCHEN

This field is a category field and the client can add, remove or change values in it. The current values are shown below.



#### Extended Feed - Field 19 - TAXBAND

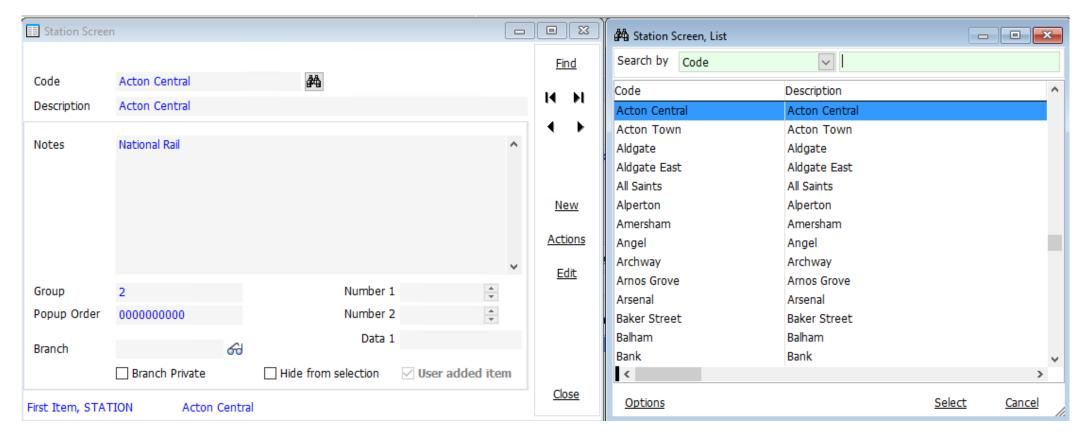
This field is a category field and the client can add, remove or change values in it. The current values are shown below.



#### Extended Feed - Field 16 - STATION

This field is a category field and the client can add, remove or change values in it. The current values are shown below.

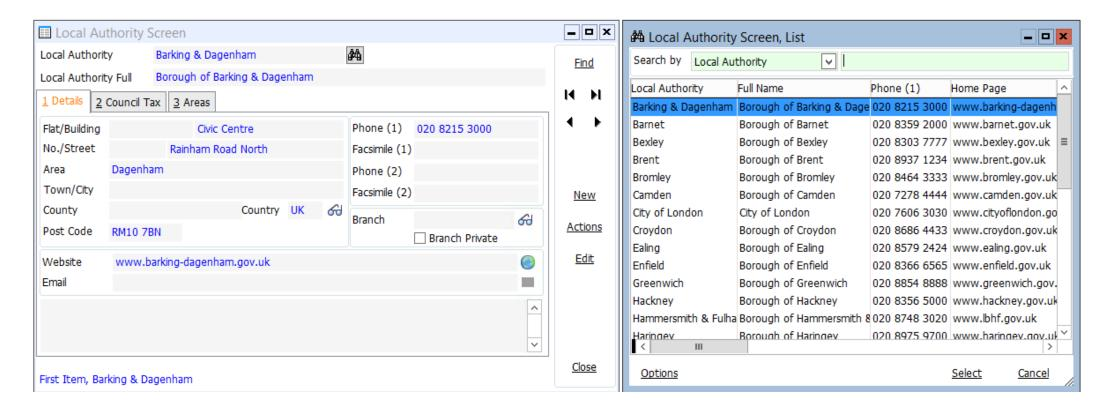
NOTE: This data set currently contains a full list of London Underground stations provided as part of the Estates IT release for London based Estate Agents.



#### Extended Feed - Field 18- LOCALAUTH

This field is a category field and the client can add, remove or change values in it. The current values are shown below.

NOTE: This data set currently contains a full list of London Boroughs provided as part of the Estates IT release for London based Estate Agents.

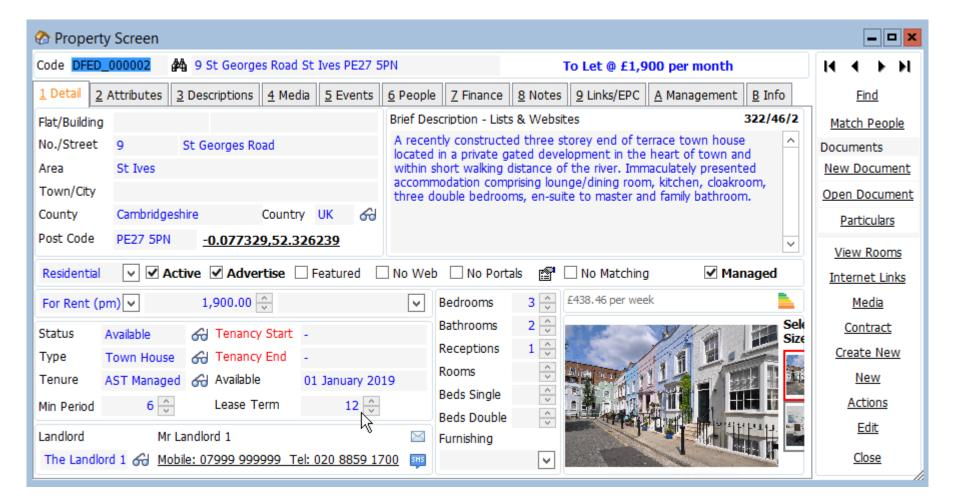


## **Estates IT Example Property – PCHomes Software**

On the next few pages are screen shots of an example property (actually a live client property). This demonstrates the fields that are available and where they are seen and used by Estates IT users. By using the Estates IT system - PCHomes - moving the mouse over a screen object (field) reveals the field name (e.g. as shown in the first screen shot with "Area, ADDRESS4".

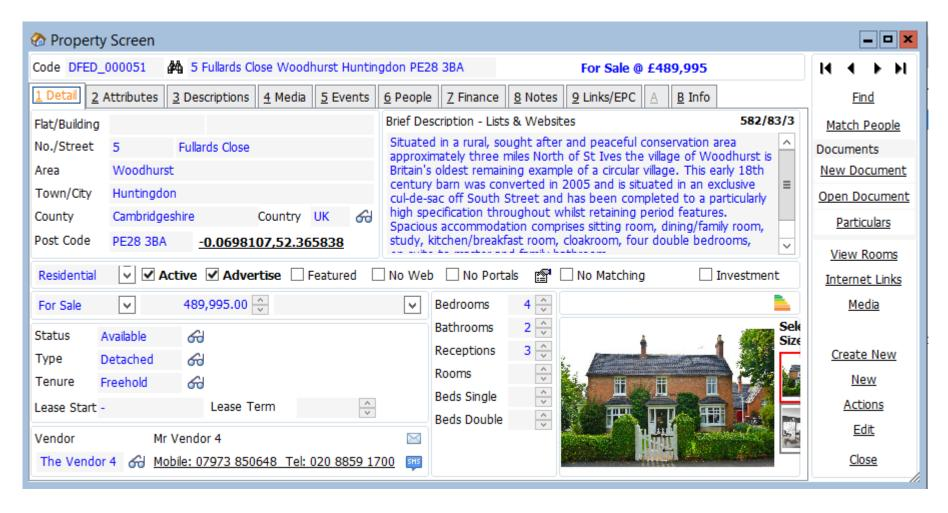
NOTE: SALES AND LETTINGS PROPERTIES MAINLY USE THE SAME SCREENS. DATA LAYOUT MAY CHANGE SLIGHTLY DEPENDING ON USER RIGHTS AND ACCESS TO ESTATES IT SYSTEM.

### **PCHomes Example Property – Detail Tab - Lettings**

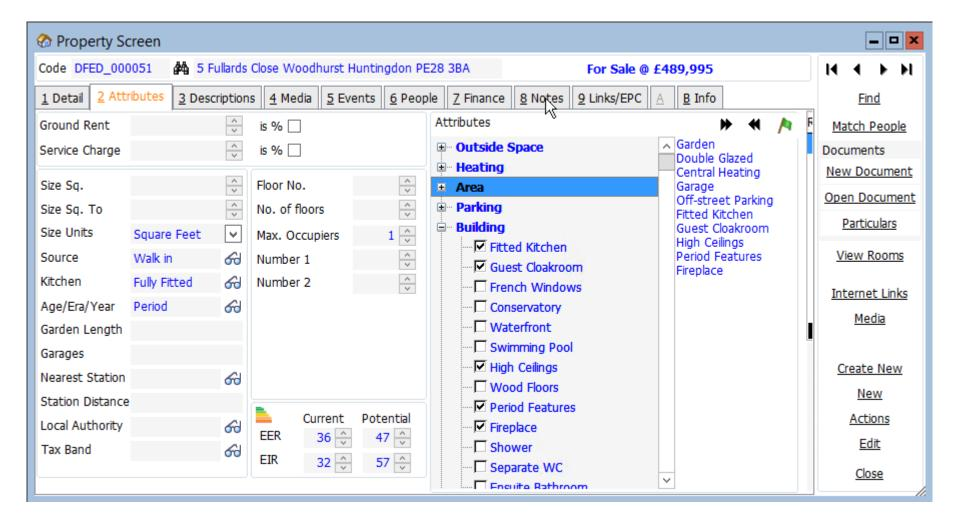




## **PCHomes Example Property – Detail Tab – Sales**



## **PCHomes Example Property – Attributes Tab**



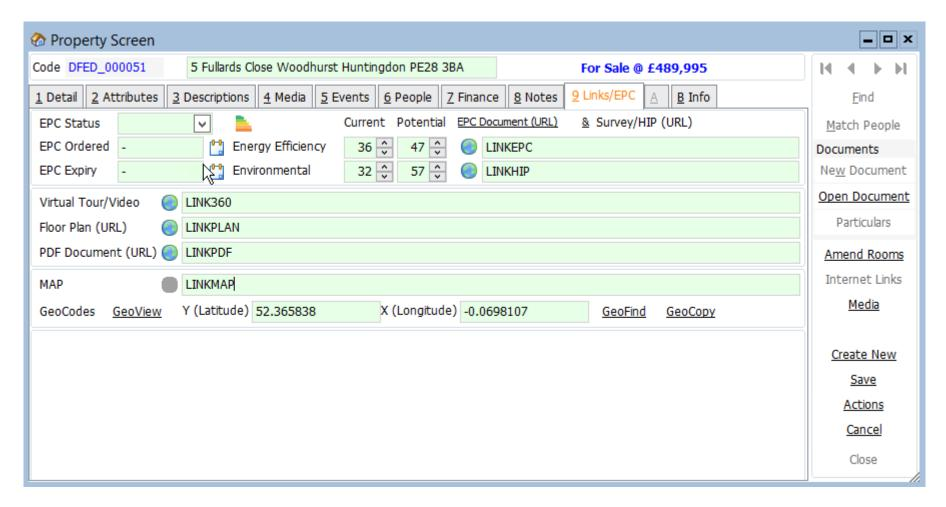
## **PCHomes Example Property – Descriptions Tab**



## **PCHomes Example Property – Web Media Tab**



## **PCHomes Example Property – Links Tab**



## **Data Section Summary**

The BLM data file structure is divided into 3 sections, The HEADER section, the DEFINITION Section, and the DATA Section.

The sections are separated by section tags; they are #HEADER#, #DEFINITION#, and #DATA #.

The end of each section is marked by the subsequent section tag, and the end of the file is marked by the tag #END#.

The sections tag should appear in an individual line in upper case. The order of appearance of each section is fixed and should be #HEADER#, #DEFINITION#, #DATA#, and #END#

### **Sample FILE STRUCTURE**

#HEADER# Version : 3 EOF : '^' EOR : '~'

Property Count: 101

Generated Date: 20-Feb-2019 00:00

#DEFINITION#

AGENT REF^DISPLAY ADDRESS^POSTCODE1^...~

#DATA#

1 ABC12^30^Millstream Way^^^...

#END#

#### **Data File HEADER Section**

The top section of the data file is identified by the tag #HEADER#. It is designed to contain useful information about the data in the file. Each piece of information in this header should be printed as an attribute and value pair in an individual line:

<a href="#"><Attribute><Single Space><Value></a>

A number of the attributes are mandatory in the header, without those the data file will be rejected. In addition to mandatory and non-mandatory attributes, the feed provider is free to add their own attributes.

### **Mandatory Attributes**

- Version Should specify the format version of the data file. The value for this format is 3 or 3a
- EOF Single character that is used to delimit the fields in the property data. Recommended '^'
- EOR Single character that is used to delimit individual property records. Recommend '~'

Please Note: Single quotes around the delimiter are mandatory, and are required to be straight quotes.

### **Non Mandatory Attributes**

- Property Count The count of number of properties in the data file.
- Generated Date The date the data file was generated.



### Sample HEADER

#HEADER# Version : 3 EOF : '^' EOR : '~'

Property Count: 101

Generated Date: 01-Sep-2018 00:00

The EOF and EOR record delimiters should be chosen carefully. They should not appear in any field data. If you are aware the data will contain the character '~' for example then a '|' would be more advisable.

#### **Data File DEFINITION Section**

This section contains information about the fields that are included in the data file and the order of those fields. In the version 3 / version 3a format, the feed provider chooses the fields they would like to include. The fields have to be chosen from the set of available fields (ref fields table), there are set of mandatory fields that have to be included in all records and in all files. The order of the fields can be changed, but it is recommended to follow the same order as in the fields table. The fields table may be updated with additional fields to support enhanced functionality and allow the feed provider to utilize the extra features in their own timescales. You will be advised when such changes are to be made.

All the fields the feed provider chooses to include in the data file have to be arranged one after another, delimited by the field delimiter specified in the HEADER section. Field names should match those in the supplied list, any unrecognized fields will fail the feed. The final field should be finished with the EOF delimiter and then EOR delimiter.

Please Note: All the MEDIA fields MUST appear after all other fields.

### **Sample DEFINITION**

#### #DEFINITION#

AGENT\_REF^ADDRESS\_1^ADDRESS\_2^ADDRESS\_3^ADDRESS\_4^TOWN^POSTCODE1^POSTCODE2^FEA TURE1^FEATURE2^FEATURE3^FEATURE4^FEATURE5^SUMMARY^DESCRIPTION^BRANCH\_ID^STATUS\_ID ^BEDROOMS^PRICE^PRICE\_QUALIFIER^PROP\_SUB\_ID^CREATE\_DATE^UPDATE\_DATE^DISPLAY\_ADDRE SS^PUBLISHED\_FLAG^TRANS\_TYPE\_ID^MEDIA\_IMAGE\_00^MEDIA\_IMAGE\_TEXT\_00^MEDIA\_IMAGE\_01^MEDIA\_IMAGE\_TEXT\_01^~

#### Data File DATA Section

This section contains all the property data. Each field in the property data should correspond to the fields chosen in the DEFINITION section and be in the same order. The fields should be separated by the chosen field delimiter and each property record should be separated by the chosen record delimiter

It is recommended that a new line or a carriage return character be included after every record delimiter to increase the readability of the raw data file.

The final field of each record should be finished with the EOF delimiter and then EOR delimiter.



### Sample DATA

#DATA#

1 ABC12^30^Millstream Way^^^Leighton Buzzard^LU7^3WJ^Gas Central Heating^Landscaped Gardens^Double Glazed^Garage^^a.n.'Agent' are delighted to offer this tastefully decorated end of terrace property, built approximately ten years ago by....^a.n.'Agent' are delighted to offer this tastefully decorated end of terrace property, built approximately ten years ago by...Entrance; adsfklajfdsfafadf, Lounge: 22' X 25'......^1^0^2^125000^2^2^2002-10-10 19:24:00^2002-10-10 19:24:00^Millstream Way, LeightonBuzzard^0^1^1 ABC12 00.jpg^Garden^1 ABC12 01.jpg^Lounge^~

1 ABC27^27, Green Close^RG1^0^...~

1235

#END#

### Salient points of the DATA section

- All property records will have the same number of fields as the definition section. If it is stated in the definition that each property will have 8 images but one of the properties only has 3 then the deficit will be made up with blank fields to ensure all records contain the same number of fields.
- The file can contain multiple properties from multiple branches with the unique Branch ID distinguishing each. However, we usually send one file per branch with the file identifying the branch as well.
- The EOF and EOR record delimiters are set to the default. They must not appear in any data of any field. If they are found within data fields the system attempts to remove them before including them in the data.
- New line or carriage returns do not delimit the data, and in most places they are considered part of the data. They should be avoided in all the fields except descriptive fields like the "Summary" and "Description". The extended specification contains a column called "Rooms Website" – PROPTEXT3, this field does make extensive use of HTML tables to format rooms data.
- All the date fields are in the format "YYYY-MM-DD HH24:MI:SS".
- Leading and trailing blank spaces in the fields are trimmed out and not included in the field output by default.
- Use of HMTL tags in the SUMMARY field is not permitted. They may be used within the DESCRIPTION field, but should be restricted to bold, italics, underline, paragraphs and breaks.
- All fields in the DEFINITION section must appear in the DATA section even when their values are empty.
- No external links to other websites are permitted in the SUMMARY or DESCRIPTION, any that are uploaded will have the hyperlink stripped.

## **Client Data**

Estates IT have no control over what data is put into the software and hence sent to the 3<sup>rd</sup> party websites.

As such, Estates IT cannot be held responsible for any misdescriptions, deceptions or errors in data supplied by the client.

If there is an issue with the data either the client can be contacted to discuss their input or contact Estates IT portals support feeds@estatesit.com.



### **Property Statuses**

Note that by default Estates IT only send properties that are Active, Advertised, have a full postcode and a relevant property status for advertising. Relevant statuses from the software are determined by the client in the setup of their software.

A client can request that other statuses are sent too, these may include "Sold" or "Let", however this is done on request only and requires changes in setup for that specific client. If the 3<sup>rd</sup> Party website is for sales and/or lettings only then only the relevant sales or lettings data is sent. The default is to send all sales and lettings data.

### **EPC & HIP Notes**

One of the weaknesses of the Rightmove style specification compared to others when used with the PCHomes software from Estates IT is the support for EPC graphics. The default specification allows EPC graphics to be uploaded, this is in the fields: MEDIA\_IMAGE\_60, MEDIA\_IMAGE\_TEXT\_60, MEDIA\_IMAGE\_61 and MEDIA\_IMAGE\_TEXT\_61. However, PCHomes on generates one EPC graphic and this would be supplied in MEDIA\_IMAGE\_60 if applicable.

The software stores the 4 EPC values as numbers; however, the default Rightmove specification does not allow these values to be supplied in their own columns.

The HIP document fields, MEDIA\_DOCUMENT\_50 and MEDIA\_DOCUMENT\_TEXT\_50, are used to send a URL link to a HIP or similar document that is stored somewhere online. If a link to a HIP document is not supplied then the link provided is to a URL that shows an EPC chart via HTML code online, if the user has specified EPC values for the property.

The link looks this below:

https://www.estateagentslive.net/energy/default.asp?EERCURR=55&EERPOT=65&EIRCUR=45&EIRPOT=48

The "Enhanced" specification does have support for sending the 4 EPC values in the feed and these have been added in the "Enhanced" specification directly after the main supported fields. These fields are: EPC EER CURRENT, EPC EER POTENTIAL, EPC EIR CURRENT and EPC EIR POTENTIAL. Note these fields are not included in the "Standard" specification.

